2022 SOURCE BOOK

Alphabetical

Asymmetric		Circular		Mantis		Plank	
Asymmetric Righthand/		Circular Stool	17	Mantis Chair	31	Plank Side Table	71
Lefthand Large Sofa	61	Circular Counter Stool	17	Mantis Lounge Chair	42	Plank Coffee Table Short	71
Armless Asymmetric Large Sofa	61	Circular Bar Stool	17			Plank Coffee Table	71
With Arms Asymmetric Large Sofa	61	Circular Dining Table	81	Museum Bench		Plank Coffee Table Square	72
Asymmetric Righthand Corner/		Circular Coffee Table	69	Museum Bench (Full Cushion)	57	Plank Console Table Short	73
Lefthand Corner Large Sofa	61	Circular Coffee Table Large	69	Museum Bench		Plank Console Table	73
Asymmetric Righthand/		Circular Side Coffee Table	69	(2/3 cushion and a removable tray)	57	Plank Table	85
Lefthand Medium Sofa	62	Circular Side Table	70	ŕ		Plank Dining Table	85
Armless Asymmetric Medium Sofa	62			Ovoid		Plank Dining Table Medium	85
With Arms Asymmetric Medium Sofa	62	Cluster		Ovoid Chair	32	Plank Dining Table Long	85
Asymmetric Righthand Corner/		Cluster Stool	18	Ovoid Lounge Chair	43	ŭ ŭ	
Lefthand Corner Medium Sofa	62			-		Salon	
Asymmetric Righthand/		Daybed		Pebble		Salon Club Chair	48
Lefthand Small Sofa	63	Daybed	53	Pebble Lounge Armchair	44	Salon Ottoman	48
Armless Asymmetric Small Sofa	63	Daybench	54	Pebble Stool	20	Salon Settee	64
Asymmetric Righthand/		Dining Bench Petit	55	Pebble Counter Stool	20	Salon Sofa	64
Lefthand Chaise	63	Dining Bench Long	55	Pebble Bar Stool	20		
Asymmetric Ottoman	63	ŭ ŭ		Pebble Padded Counter Stool	21	Sharp Box	
Asymmetric Side Table	68	Dish		Pebble Padded Bar Stool	21	Sharp Box Long	89
Asymmetric Side/Coffee Table	68	Dish Stool/Side Table	19			Sharp Box Short	89
Asymmetric Coffee Table	68	Dish Counter Stool	19	Petal		Sharp Box Tall	89
		Dish Bar Stool	19	Petal Armless Chair	34		
Bicorn				Petal Armless Chair Sled Base	35	Slat	
Bicorn Chair	28	Geometric		Petal Armless Chair Metal Base	33	Slat Bench	58
Bicorn Chair Upholstered	28	Geometric Chair	30	Petal Armchair	34	Slat Bench Long	58
Bicorn Cafe Table	80	Geometric Daybed	56	Petal Armchair Metal Base	33	0	
		Geometric Dining Table	82	Petal Armless Lounge Chair	46	Sling	
Bowl		Geometric Lounge Chair	41	Petal Armless Lounge Chair Metal Base	45	Sling Club Chair	49
Bowl Stool/Side Table	16	0		Petal Lounge Armchair	46	Sling Ottoman	49
Bowl Counter Stool	16	Kant		Petal Lounge Armchair Metal Base	45	•	
Bowl Bar Stool	16	Kant Table 6 Seater	83	Petal Counter Stool	23	Slink	
		Kant Table 6-8 Seater	83	Petal Counter Stool Metal Base	22	Slink Lounge Chair	50
Brutus		Kant Table 8 Seater	83	Petal Bar Stool	23		
Brutus Armless Chair	29	Kant Table 10 Seater	83	Petal Bar Stool Metal Base	22	Soft Box	
Brutus Armchair	29	Kant Table 12 Seater	83			Soft Box Long	90
		Kant Counter Table	83	Pipe		Soft Box Short	90
				Pipe Armless Chair	36	Soft Tray	90
		Leather Desk		Pipe Armchair	36		
		Leather Desk	84	Pipe Armless Lounge Chair	47		
		Leather Desk Petit	84	Pipe Lounge Armchair	47		
		Leather Games Table	84	,			
		Leather Table Square	8/1				

BassamFellows

Alphabetical

Spindle Low Back Counter Stool 24 Spindle Low Back Bar Stool 24 Spindle Counter Chair 24 Spindle Bar Chair 24 Spindle Bar Chair 24 Spindle Bar Chair 24 Spindle Chair 25 Spindle Chair 37 Wood Frame Counter Stool 26 Spindle Chair 37 Wood Frame Bar Stool 26 Spindle Chair 37 Wood Frame Bar Stool 26 Spoke Side Table 74 Wood Frame Low Back Lounge Chair 31 Spoke Dining Table 86 Wood Frame High Back Lounge Chair 51 Spoke Dining Table 86 Wood Frame Wing Back Lounge Chair 51 Stripe Wood Frame Low Back Settee 65 Stripe Bench 59 Stripe Coffee Table 75 Wood Frame High Back Settee 65 Stripe 6 Table 87 Wood Frame Wing Back Settee 65 Stripe 6 Table 87 Wood Frame Wing Back Settee 65 Stripe 8 Table 87 Wood Frame High Back Sofa 66 Stripe 8 Table 87 Wood Frame High Back Sofa 66 Tractor Tractor Stool 25 Tractor Stool 25 Tractor Bar Stool 25 Tractor Bar Stool 25 Tractor Bar Stool 76 Tray Stacking Tray 91 Tray Rack Side Table 76 Trigon
Spindle Counter Chair24Wood FrameSpindle Bar Chair24Wood Frame Counter Stool26Spindle Chair37Wood Frame Bar Stool26SpokeWood Frame Armchair39Spoke Side Table74Wood Frame Low Back Lounge Chair51Spoke Coffee Table74Wood Frame High Back Lounge Chair51Spoke Dining Table86Wood Frame Wing Back Lounge Chair51StripeWood Frame Ottoman51Stripe Bench59Wood Frame High Back Settee65Stripe Coffee Table75Wood Frame High Back Settee65Stripe 6 Table87Wood Frame Low Back Sofa66Stripe 8 Table87Wood Frame High Back Sofa66Stripe 8 Table25Wood Frame High Back Sofa66Tractor25Wood Frame Wing Back Sofa66Tractor Stool25Wood Frame Wing Back Sofa66Tractor Counter Stool25Wood Frame Wing Back Sofa66Tractor Gunter Stool25Tractor Gunter Stool25Tractor Gunter Stool25Tractor Stool25Tractor Gunter Stool30Tractor Gunter Stool25Tractor Gunter Stool30Tractor Gunter Stool30Tractor Gunter StoolT
Spindle Bar Chair Spindle Chair Spindle Chair Spindle Chair Spoke Spoke Spoke Spoke Spoke Side Table Spoke Side Table Spoke Coffee Table Spoke Coffee Table Spoke Dining Table Stripe Stripe Stripe Stripe Bench Stripe Stripe Coffee Table Stripe Stri
Spindle Chair Spoke Spoke Wood Frame Armchair Spoke Side Table Spoke Side Table Spoke Coffee Table Spoke Coffee Table Spoke Dining Table Stripe
Spoke Spoke Wood Frame Armchair 39 Spoke Side Table Spoke Coffee Table Spoke Coffee Table Spoke Dining Table Stripe Stripe Stripe Stripe Coffee Table Stripe Stripe 6 Table Stripe 8 Table 8
SpokeWood Frame Armless Chair Petit39Spoke Side Table74Wood Frame Low Back Lounge Chair51Spoke Coffee Table74Wood Frame High Back Lounge Chair51Spoke Dining Table86Wood Frame Wing Back Lounge Chair51StripeWood Frame Ottoman51Stripe Bench59Wood Frame High Back Settee65Stripe Coffee Table75Wood Frame Wing Back Settee65Stripe 6 Table87Wood Frame Low Back Sofa66Stripe 8 Table87Wood Frame High Back Sofa66Tractor87Wood Frame Wing Back Sofa66Tractor Stool25Wood Frame Wing Back Sofa66Tractor Counter Stool25Wood Frame Wing Back Sofa66Tractor Bar Stool25Tractor Bar Stool25Tray Rack Side Table76TrigonTrigon
Spoke Side Table Spoke Coffee Table Spoke Coffee Table Spoke Dining Table Stripe Stripe Stripe Stripe Bench Stripe Coffee Table Stripe 6 Table Stripe 6 Table Stripe 8 Table Stripe Stripe 8 Table 8 Table 8 Table Stripe 8 Table
Spoke Coffee Table 74 Wood Frame High Back Lounge Chair 51 Spoke Dining Table 86 Wood Frame Wing Back Lounge Chair 51 Wood Frame Ottoman 51 Stripe Wood Frame Low Back Settee 65 Stripe Bench 59 Wood Frame High Back Settee 65 Stripe Coffee Table 75 Wood Frame Wing Back Settee 65 Stripe 6 Table 87 Wood Frame Wing Back Settee 65 Stripe 8 Table 87 Wood Frame Low Back Sofa 66 Stripe 8 Table 87 Wood Frame High Back Sofa 66 Stripe 8 Table 25 Tractor Tractor Tractor Stool 25 Tractor Counter Stool 25 Tractor Bar Stool 25 Tractor Bar Stool 25 Tractor Bar Stool 25 Tractor Bar Stool 25 Tractor Stool 36 Tractor Stool 37 Tractor Stool 37 Tractor Stool 37 Tractor Stool 38 Tractor Stool 39 Tractor Stool 30 Tractor Bar Stool 3
Spoke Dining Table 86 Wood Frame Wing Back Lounge Chair 51 Wood Frame Ottoman 51 Stripe Wood Frame Low Back Settee 65 Stripe Bench 59 Wood Frame High Back Settee 65 Stripe Coffee Table 75 Wood Frame Wing Back Settee 65 Stripe 6 Table 87 Wood Frame Wing Back Sofa 66 Stripe 8 Table 87 Wood Frame Low Back Sofa 66 Stripe 8 Table 87 Wood Frame High Back Sofa 66 Tractor Tractor Stool 25 Tractor Stool 25 Tractor Counter Stool 25 Tractor Bar Stool 25 Tractor Bar Stool 25 Tray Rack Side Table 76 Trigon
Stripe Wood Frame Ottoman 51 Stripe Wood Frame Low Back Settee 65 Stripe Bench 59 Wood Frame High Back Settee 65 Stripe Coffee Table 75 Wood Frame Wing Back Settee 65 Stripe 6 Table 87 Wood Frame Low Back Sofa 66 Stripe 8 Table 87 Wood Frame High Back Sofa 66 Stripe 8 Table 87 Wood Frame High Back Sofa 66 Tractor Tractor Stool 25 Tractor Counter Stool 25 Tractor Bar Stool 25 Tractor Bar Stool 25 Tray Stacking Tray 91 Tray Rack Side Table 76 Trigon
StripeWood Frame Low Back Settee65Stripe Bench59Wood Frame High Back Settee65Stripe Coffee Table75Wood Frame Wing Back Settee65Stripe 6 Table87Wood Frame Low Back Sofa66Stripe 8 Table87Wood Frame High Back Sofa66TractorWood Frame Wing Back Sofa66Tractor Stool25Tractor Counter Stool25Tractor Bar Stool25TrayStacking Tray91Tray Rack Side Table76
Stripe Bench 59 Wood Frame High Back Settee 65 Stripe Coffee Table 75 Wood Frame Wing Back Settee 65 Stripe 6 Table 87 Wood Frame Low Back Sofa 66 Stripe 8 Table 87 Wood Frame High Back Sofa 66 Stripe 8 Table 87 Wood Frame High Back Sofa 66 Tractor Tractor Tractor Stool 25 Tractor Counter Stool 25 Tractor Bar Stool 25 Tractor Bar Stool 25 Tractor Bar Stool 76 Tray Stacking Tray 91 Tray Rack Side Table 76 Trigon
Stripe Coffee Table 75 Wood Frame Wing Back Settee 65 Stripe 6 Table 87 Wood Frame Low Back Sofa 66 Stripe 8 Table 87 Wood Frame High Back Sofa 66 Stripe 8 Table 87 Wood Frame High Back Sofa 66 Tractor Tractor Tractor Stool 25 Tractor Counter Stool 25 Tractor Bar Stool 25 Tractor Bar Stool 91 Tray Rack Side Table 76 Trigon
Stripe 6 Table 87 Wood Frame Low Back Sofa 66 Stripe 8 Table 87 Wood Frame High Back Sofa 66 Tractor Tractor Stool 25 Tractor Counter Stool 25 Tractor Bar Stool 25 Tractor Bar Stool 91 Tray Rack Side Table 76 Trigon
Stripe 8 Table 87 Wood Frame High Back Sofa 66 Wood Frame Wing Back Sofa 66 Tractor Tractor Stool 25 Tractor Counter Stool 25 Tractor Bar Stool 25 Tray Stacking Tray 91 Tray Rack Side Table 76 Trigon
Wood Frame Wing Back Sofa 66 Tractor Tractor Stool 25 Tractor Counter Stool 25 Tractor Bar Stool 25 Tray Stacking Tray 91 Tray Rack Side Table 76 Trigon
Tractor Tractor Stool 25 Tractor Counter Stool 25 Tractor Bar Stool 25 Tractor Bar Stool 25 Tray Stacking Tray 91 Tray Rack Side Table 76 Trigon
Tractor Stool 25 Tractor Counter Stool 25 Tractor Bar Stool 25 Tray Stacking Tray 91 Tray Rack Side Table 76 Trigon
Tractor Counter Stool 25 Tractor Bar Stool 25 Tray Stacking Tray 91 Tray Rack Side Table 76 Trigon
Tractor Bar Stool 25 Tray Stacking Tray 91 Tray Rack Side Table 76 Trigon
Tray Stacking Tray 91 Tray Rack Side Table 76 Trigon
Stacking Tray 91 Tray Rack Side Table 76 Trigon
Stacking Tray 91 Tray Rack Side Table 76 Trigon
Tray Rack Side Table 76 Trigon
Trigon
·
·
Trigon Pedestal Side Table 77
Trigon Side Table 78
Trigon Side Table 78
Quad Coffee Table 78
Wall Drawer
Wall Drawer Single 92
Wall Drawer Single Drop Front 92
Wall Drawer Double 92
Wall Drawer Double Drop Front 92
Wall Drawer Single Slim 92
Wall Drawer Double Slim 92

Visual

Stools 15-26



Bowl Stool/Side Table



























Dish Stool/Side Table

Dish Counter Stool

Dish Bar Stool

Pebble Stool

Pebble Counter Stool

Pebble Bar Stool

Pebble Padded Counter Stool















Pebble Padded Bar Stool

Petal Counter Stool

Petal Counter Stool Metal Base

Petal Bar Stool

Petal Bar Stool Metal Base

Spindle Low Back Counter Stool

Spindle Low Back Bar Stool

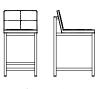














Spindle Counter Chair

Spindle Bar Chair

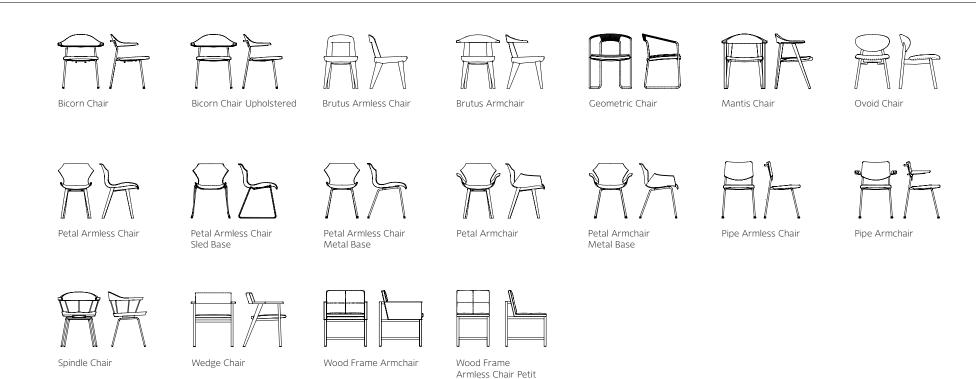
Tractor Counter Stool

Tractor Bar Stool

Wood Frame Counter Stool

Wood Frame Bar Stool

Chairs 27-39



Lounge Chairs 40-51



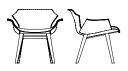












Mantis Lounge Chair

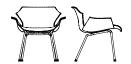
Ovoid Lounge Chair

Pebble Lounge Armchair

Petal Armless Lounge Chair

Petal Armless Lounge Chair Metal Base

Petal Lounge Armchair



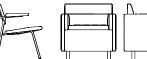
Petal Lounge Armchair Metal Base



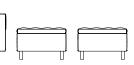
Pipe Armless Lounge Chair



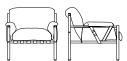
Pipe Lounge Armchair



Salon Club Chair



Salon Ottoman



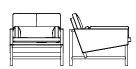
Sling Club Chair



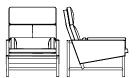
Sling Ottoman



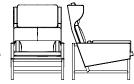
Slink Lounge Chair



Wood Frame Low Back Lounge Chair



Wood Frame High Back Lounge Chair

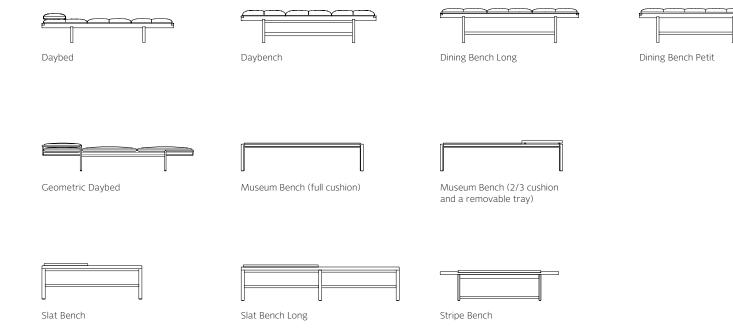


Wood Frame Wing Back Lounge Chair



Wood Frame Ottoman

Daybeds and Benches 52-59

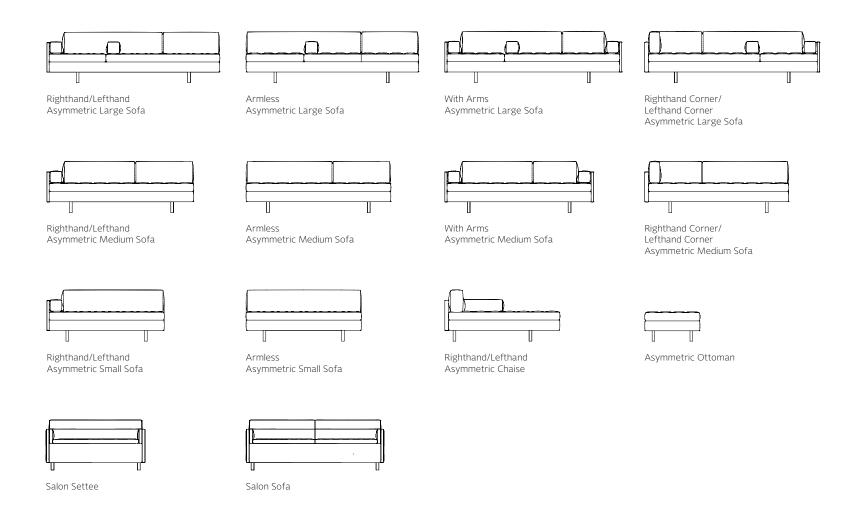


BassamFellows

7

Visual

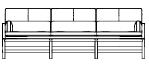
Sofas 60-66



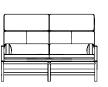
Visual

Sofas 60-66

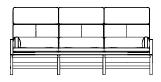




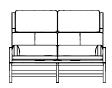
Wood Frame Low Back Sofa



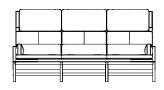
Wood Frame High Back Settee



Wood Frame High Back Sofa



Wood Frame Wing Back Settee



Wood Frame Wing Back Sofa

Occasional Tables 67-78 Asymmetric Side Table Asymmetric Side/ Asymmetric Coffee Table Circular Coffee Table Coffee Table Circular Coffee Table Large Circular Side Coffee Table Circular Side Table Circular Coffe Table/ Circular Coffee Table Large/ Circular Side Coffee Table Plank Side Table Plank Coffee Table - 140 Plank Coffee Table - 180 Plank Console Table - 140

Plank Console Table - 240

Plank Console Table - 274

Plank Console Table - 210

Plank Console Table - 180

Occasional Tables

67-78



Plank Coffee Table Square - 75



Plank Coffee Table Square - 90



Plank Coffee Table Square - 120



Spoke Side Table



Spoke Coffee Table



Stripe Coffee Table



Tray Rack Side Table



Trigon Pedestal Side Table



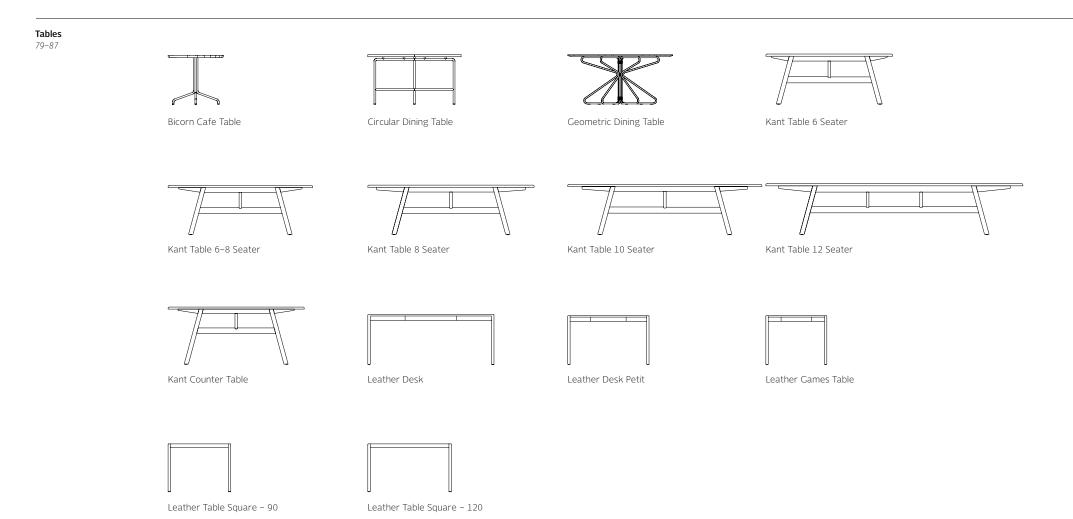
Trigon Side Table



Trigon Side Table



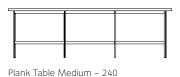
Quad Coffee Table



Tables 79–87



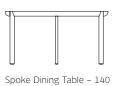


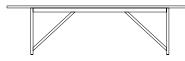


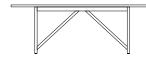












Stripe 8 Table

Stripe 6 Table

Visual

Storage and Accessories 88-92				
	Sharp Box Long	Sharp Box Short	Sharp Box Tall	
	Soft Box Long	Soft Box Short	Soft Tray	
	Stacking Tray			
	Wall Drawer Single/ Wall Drawer Single	Wall Drawer Double/ Wall Drawer Double	Wall Drawer Single Slim	Wall Drawer Double Slim

Drop Front

Drop Front

Collection

STOOLS

Bowl Stool/Side Table	16
Bowl Counter Stool	16
Bowl Bar Stool	16
Circular Stool	17
Circular Counter Stool	17
Circular Bar Stool	17
Cluster Stool	18
Dish Stool/Side Table	19
Dish Counter Stool	19
Dish Bar Stool	19
Pebble Stool	20
Pebble Counter Stool	20
Pebble Bar Stool	20
Pebble Padded Counter Stool	21
Pebble Padded Bar Stool	21
Petal Counter Stool	22
Petal Counter Stool Metal Base	22
Petal Bar Stool	23
Petal Bar Stool Metal Base	22
Spindle Low Back Counter Stool	24
Spindle Low Back Bar Stool	24
Spindle Counter Chair	24
Spindle Bar Chair	24
Tractor Stool	25
Tractor Counter Stool	25
Tractor Bar Stool	25
Wood Frame Counter Stool	26
Wood Frame Bar Stool	26

BassamFellows 15









The BassamFellows Bowl Stools get their visual substance and design purity from the shape of a bowl. Bowls are objects to hold in your hands, to caress, and the Bowl Stools, carved out of solid blocks of wood, similarly invite touch. The stools' legs are pure ovals, an elegant visual contrast to the chunkiness of the seat without distracting from the quiet simplicity of the overall form. While the counter and bar versions of the stool are slightly dished for comfort, the dining height version of the stool is flat, allowing the stool to double as a side table.

CB-211 Bowl Stool/Side Table

W 18 1/4", 46.2 cm D 18 1/4", 46.2 cm H 17 3/4", 45 cm

CB-212 Bowl Counter Stool

W 17 5/8", 44.9 cm D 17 5/8", 44.9 cm H 25 1/8", 63.7 cm

CB-213 Bowl Bar Stool

W 18 1/4", 46.2 cm D 18 1/4", 46.2 cm H 29 3/4", 77.6 cm Wood: Solid White Oak Solid Walnut

Finish:
Ebonized black lacquer
on White Oak. Raw effect
lacquer on White Oak.
Hand rubbed natural
oil on Walnut, or hand
rubbed black oil
on Walnut.

Footrest: Counter and bar stools feature a brushed stainless

steel footrest.

Made in Italy

Stools









Craig Bassam designed the Circular Stool to be a "quiet," functional object that could be used in many different interior environments without competing for attention. The elemental simplicity marries pure geometry with high craft. A sturdy but agile floating presence is created by the stool's base, made from circular sections of nanoceramic coated steel tubing. The legs are bent to the tightest possible radius for elegance and sophistication. Circular stanchions elevate the upholstered seat from the base creating the appearance of exceptional lightness.

CB-260 Circular Stool (3 leg)

W 17 3/4", 45 cm D 17 3/4", 45 cm H 18 1/8", 46 cm

CB-262 Circular Counter Stool (4 leg)

W 15 3/4", 40 cm D 15 3/4", 40 cm H 25 3/4", 65.4 cm

CB-263 Circular Bar Stool (4 leg)

W 15 3/4", 40 cm D 15 3/4", 40 cm H 31 5/8", 80.4 cm Tubular steel with black powder coat finish, or satin nickel, satin brass, bronze, gunmetal, copper or custom metal nanoceramic coated tubular steel.

Base:

Upholstery: Foam upholstery with double topstitch.

Cluster Stools Stools

2017







Some of the most innovative, powerful design takes its strength from its sculptural elements. In certain cases it is a sense of fragility that offers impact. At other times it is the imposing, muscular heft of the object that strikes a chord: A strong sense of presence. The BassamFellows Cluster Stool is a simple, easy to move object for sitting on, and it stacks neatly away without the need to be hidden. A group of Clusters looks "on purpose," and pleasing to the eye. It belongs to a canon of utilitarian, Modernist stools and looks like the kind of ultra-functional object you may find in a Japanese onsen – a design that may have existed unchanged for centuries. It is stark, but the dip in the seat and the rounded taper of its four legs is elegant and sculptural.

CB-122 Cluster Stool

W 19 5/8", 50 cm D 15 3/4", 40 cm H 16 3/4", 42.5 cm Wood: Solid White Oak Solid Walnut Finish:
Ebonized black lacquer
on White Oak. Raw effect
lacquer on White Oak. Hand
rubbed natural oil on Walnut,
or hand rubbed black oil
on Walnut.









The BassamFellows Dish Stools are companion pieces to the Pipe Chair collection. The stools have the striking silhouette and strength of an A-frame stance. The tubular stainless-steel structure holds a solid wood seat that is carved in two directions. From the top, the seat is a perfect circle dished for ergonomic comfort while underneath, it is carved to integrate with the frame, melding two materials together – structure and wood. Originally the design brief required the stools to be appropriate for both indoor and outdoor use. Outdoor versions are available in appropriate woods such as Teak or Iroko. The dining height stool/table is stackable.

CB-215 Dish Stool/ Side Table

W 15 3/4", 40 cm D 15 3/4", 40 cm H 18 1/8", 46 cm

CB-216 Dish Counter Stool

W 15 3/4", 40 cm D 15 3/4", 40 cm H 24 7/8", 63.2 cm

CB-217 Dish Bar Stool

W 15 3/4", 40 cm D 15 3/4", 40 cm H 30 7/8", 78.5 cm

Wood: Solid White Oak Solid Walnut

Finish:
Ebonized black lacquer
on White Oak. Raw effect
lacquer on White Oak. Hand
rubbed natural oil on Walnut,
or hand rubbed black oil
on Walnut.

Base:

Tubular stainless steel or tubular stainless steel with smoke powder coat finish included in base price, or satin nickel, satin brass, bronze, gunmetal, copper or custom metal nanoceramic coated tubular stainless steel.

CB-215 is stackable.









The BassamFellows Pebble Collection was inspired by a single simple pebble. Architect, Craig Bassam found himself returning again and again to a small, pleasingly shaped pebble he had picked up while walking on the beach on Cape Cod. It had been sitting on his desk for some time and served as a kind of organic stress ball – something tactile and pleasing to turn around in his hand, but also to inspire visually, like a kind of incidental, miniature Henry Moore. The Pebble Stool, which harks back to the object that still sits on Craig Bassam's desk, looks like one of the simplest pieces in the set, but was one of the most complex to develop. Numerous prototypes were worked on, with incremental changes to the sculptural shape of the solid wood seat to achieve optimum comfort.

CB-27 Pebble Stool

W 17 3/4", 45 cm D 14 1/8", 36 cm H 19 5/8", 50 cm SH 17 5/8", 44.7 cm

CB-272 Pebble Counter Stool

W 17 3/4", 45 cm D 14 1/8", 36 cm H 27", 68.6 cm SH 24 7/8", 63.1 cm

CB-273 Pebble Bar Stool

W 17 3/4", 45 cm D 14 1/8", 36 cm H 32 5/8", 82.8 cm SH 30 1/2", 77.4 cm Wood: Solid White Oak Solid Walnut

Finish:

Ebonized black lacquer on White Oak. Raw effect lacquer on White Oak. Hand rubbed natural oil on Walnut, or hand rubbed black oil on Walnut.

Base:

Tubular steel with smoke powder coat finish, or satin nickel, satin brass, bronze, gunmetal, copper or custom metal nanoceramic coated tubular steel. Counter and bar stools feature a footrest cap in brushed stainless steel for added durability.









The BassamFellows Pebble Collection was inspired by a single simple pebble. Architect, Craig Bassam found himself returning again and again to a small, pleasingly shaped pebble he had picked up while walking on the beach on Cape Cod. It had been sitting on his desk for some time and served as a kind of organic stress ball – something tactile and pleasing to turn around in his hand, but also to inspire visually, like a kind of incidental, miniature Henry Moore. The Pebble Padded Stool, which harks back to the object that still sits on Craig Bassam's desk, went through numerous changes in the upholstery detailing with as few seams as possible.

CB-274 Pebble Padded Counter Stool


W 17 3/4", 45 cm D 17 7/8", 45.2 cm H 32 1/4", 82 cm SH 25 1/8", 64 cm

CB-275 Pebble Padded Bar Stool

W 17 3/4", 45 cm D 17 7/8", 45.2 cm H 37 3/4", 95.8 cm SH 30 1/2", 77.4 cm Upholstery: Foam upholstery. CARB2 plywood inner shell. Welt detail. Base: Tubular steel with smoke powder coat finish, or satin nickel, satin brass, bronze, gunmetal, copper or custom metal nanoceramic coated tubular steel. Counter and bar stools feature a footrest cap in brushed stainless steel for added durability.









The BassamFellows Petal Chair is the most advanced 3D molded wood veneer chair ever put into commercial production. It takes some of its inspiration from Saarinen's Tulip chair, and also offers a dialogue with the history of the Charles and Ray Eames experiments. The super-shaped wood mimics the unfolding of flower petals, creating a comfortable ergonomic form. The back is wider at its top to provide support, while rolled waterfalls of shaped wood soften the edges. Petal's appeal is accentuated by the visual grain of the wood, which resembles the fine detail on a flower - the lines emanating outwards in the direction of a bloom.

CB-292M Petal **Counter Stool Metal Base**

W 17 1/8", 43.4 cm D 19 7/8", 50 cm H 34 1/2", 87.6 cm SH 25", 63.6 cm

CB-293M Petal **Bar Stool Metal Base**

W 17 1/8", 43.4 cm D 19 7/8", 50 cm H 39 1/4", 99.6 cm SH 29 3/4", 75.5 cm Shell: 3D White Oak Veneer 3D Walnut Veneer

Finish: Ebonized black lacquer on White Oak. Raw effect lacquer on White Oak. Natural lacquer on Walnut.

Base:

Tubular steel 4-leg base (16mm) and solid steel rod footrest (12mm) with smoke powder coat finish.









The BassamFellows Petal Chair is the most advanced 3D molded wood veneer chair ever put into commercial production. It takes some of its inspiration from Saarinen's Tulip chair, and also offers a dialogue with the history of the Charles and Ray Eames experiments. The super-shaped wood mimics the unfolding of flower petals, creating a comfortable ergonomic form. The back is wider at its top to provide support, while rolled waterfalls of shaped wood soften the edges. Petal's appeal is accentuated by the visual grain of the wood, which resembles the fine detail on a flower – the lines emanating outwards in the direction of a bloom.

CB-292 Petal Counter Stool

W 17 1/8", 43.4 cm D 19 7/8", 50 cm H 34 1/2", 87.6 cm SH 25", 63.6 cm

CB-293 Petal Bar Stool

W 17 1/8", 43.4 cm D 19 7/8", 50 cm H 39 1/4", 99.6 cm SH 29 3/4", 75.5 cm Shell: 3D White Oak Veneer 3D Walnut Veneer

Finish: Ebonized black lacquer on White Oak. Raw effect lacquer on White Oak. Natural lacquer on Walnut. Base: Solid White Oak or Solid Walnut. Base matches shell wood type and finish. Solid stainless steel rod footrest.









The Spindle Chair was inspired by a visit to Louis Kahn's Exeter Library. Designer Craig Bassam's imagination was ignited when he noticed the traditional utilitarian chair juxtaposed against the powerful geometry of Kahn's building. Seduced by its elemental simplicity, Bassam wanted to offer a new take on the classic piece, a descendent of the classic English Windsor Chair. One first notices its weightless quality, which Bassam achieved by using metal for the chair's legs and spindles, giving the illusion of two floating surfaces. A counterpoint to the metal spindles is the chair's timber elements, including an ultra-comfortable ergonomic seat carved from solid wood.

CB-282 Spindle Low Back Counter Stool

W 19", 48.2 cm D 19 1/2", 49.5 cm H 28 3/8", 72 cm SH 24 1/4", 61.5 cm

CB-283 Spindle Low Back Bar Stool

W 19", 48.2 cm D 19 1/2", 49.5 cm H 34 1/8", 86.7 cm SH 30", 76.2 cm

CB-284 Spindle Counter Chair

W 22 1/4", 56.5 cm D 21 3/8", 54.3 cm H 35 3/8", 89.8 cm SH 24 1/4", 61.5 cm AH 31 1/4", 80.7 cm

CB-285 Spindle Bar Chair

W 22 1/4", 56.5 cm D 21 3/8", 54.3 cm H 41 1/8", 104.5 cm SH 30", 76.2 cm AH 37 1/2", 95.3 cm Wood: Solid Ash Solid White Oak Solid Walnut

Finish:
Ebonized black lacquer
on Ash or bleached, white
pigment, matte acrylic
on Ash. Raw effect lacquer
on White Oak. Hand rubbed
natural oil on Walnut,
or hand rubbed black oil
on Walnut.

Base:

Tubular steel with black powder coat finish, or satin nickel, satin brass, bronze, gunmetal, copper or custom metal nanoceramic coated tubular steel, all with return swivel.









Since debuting at the Milan furniture fair in 2003, the BassamFellows Tractor Stool has become a bona fide modern icon. From the outset, it has proven to be a piece of infinite variety and its versatility is evident in the sheer number of spaces in which it appears. It's the rare piece of contemporary furniture – equal parts purpose and presentation - that exudes timelessness and ineffable contemporary cool. The dynamic form of the object – a kind of luxurious reimagining of the prosaic workman's footstool - evokes a warm, organic feel that symbolizes nature and invites interaction. The stool's shape is directly influenced by the precise ergonomics of a Swiss tractor seat. Carved from a piece of sustainably harvested solid wood using CNC technology, the stools are then hand-finished by expert cabinetmakers. The stool is elegant yet informal, and supremely comfortable.

CB-21 Tractor Stool

W 17 1/4", 43.7 cm D 13 3/4", 35 cm H 19 1/4", 48.9 cm SH 17", 43 cm

CB-22 Tractor Counter Stool

W 17 1/4", 43.7 cm D 13 3/4", 35 cm H 27 1/8", 68.8 cm SH 24 7/8", 63 cm

CB-23 Tractor Bar Stool

W 17 1/4", 43.7 cm D 13 3/4", 35 cm H 32 5/8", 82.9 cm SH 30 3/8", 77.1 cm Wood: Solid Ash Solid White Oak Solid Walnut

Finish:
Ebonized black lacquer
on Ash or bleached, white
pigment, matte acrylic
on Ash. Raw effect lacquer
on White Oak. Hand rubbed
natural oil on Walnut,
or hand rubbed black oil
on Walnut.

Footrest: Leather wrapped footrest. Contract version available

with Wenge footrest.

Made in Italy

Stools









Craig Bassam designed the Wood Frame Dining Collection to be remarkably lightweight and sophisticated without interfering with comfort. This was achieved by reducing the form of the chair to its essence – an exposed structural fine wood frame that integrates all elements of the chair, connecting seat, back and arms while creating a 'caged' effect. The wood elements produce the chair's distinctive side profile and back view, two of the most important angles of any dining chair when viewed around a table. The outer corners are softly rounded, a BassamFellows signature, and the exposed rear frame becomes both a handle to maneuver the chair without touching the upholstery and a convenient place to hang a jacket or sweater. Cushions have also been slimmed to the absolute minimum without sacrificing comfort. The backrest is structural but designed with a non-rigid upper frame to keep its profile as thin as possible while building in flex for movement.

CB-542 Wood Frame Counter Stool

W 17", 43.2 cm D 21", 53.3 cm H 34", 86.4 cm SH 24", 61 cm

CB-543 Wood Frame Bar Stool

W 17", 43.2 cm D 21", 53.3 cm H 40", 101.6 cm SH 30", 76.2 cm Wood: Solid Ash Solid White Oak Solid Walnut

Finish:
Ebonized black lacquer
on Ash or bleached, white
pigment, matte acrylic
on Ash. Raw effect lacquer
on White Oak. Hand rubbed
natural oil on Walnut,
or hand rubbed black oil
on Walnut.

Upholstery: Dual density foam with inverted seams, tufted and welted.

Footrest: Solid Wenge.

Stools

Made in USA and Italy

Collection

CHAIRS

Bicorn Chair	28
Bicorn Chair Upholstered	28
Brutus Armless Chair	29
Brutus Armchair	29
Geometric Chair	30
Mantis Chair	31
Ovoid Chair	32
Petal Armless Chair	34
Petal Armless Chair Sled Base	35
Petal Armless Chair Metal Base	33
Petal Armchair	34
Petal Armchair Metal Base	33
Pipe Armless Chair	36
Pipe Armchair	36
Spindle Chair	37
Nedge Chair	38
Nood Frame Armchair	39
Nood Frame Armless Chair Petit	39

BassamFellows 27









The Bicorn Chair was the result of an exciting and challenging collaboration with Isay Weinfeld, who invited us to create designs for a landmark dining space in New York City. The chairs had rigorous criteria – they needed to be suitable for outdoor use, they needed to be stackable, and they also needed to be in one of our distinctive, beautiful materials. The chair is light with fully integrated elements. The arms are wholly cantilevered and appear to float unsupported, while the metal frame forms a back loop that can be used as a handle to assist with moving. The backrest and seat are both solid carved wood. There is also an indoor version with a padded, upholstered seat. The name for the chair seemed so obvious to us – when we looked at the finished shape, we immediately saw Napoleon's iconic maritime millinery.

CB-59 Bicorn Chair

W 25 7/8", 65.6 cm D 22 3/8", 56.9 cm H 30 1/2", 77.5 cm SH 18", 45.6 cm AH 25 1/2", 64.9 cm

CB-59U Bicorn Chair Upholstered

W 25 7/8", 65.6 cm D 22 3/8", 56.9 cm H 30 1/2", 77.5 cm SH 18", 45.6 cm AH 25 1/2", 64.9 cm Wood: Solid Ash Solid White Oak Solid Iroko Solid Walnut

Finish:

Ebonized black lacquer on Ash or bleached, white pigment, matte acrylic on Ash. Raw effect lacquer on White Oak. Hand rubbed natural oil on Walnut, or hand rubbed black oil on Walnut. Base:

Chairs

Tubular stainless steel or tubular stainless steel with smoke powder coat finish, or satin nickel, satin brass, bronze, gunmetal, copper or custom metal nanoceramic coated tubular stainless steel. Upholstery: Dense foam over carved wood seat.

Stacks to four chairs high.









The BassamFellows Brutus chair has its roots in the powerful Modernist vernacular of Perriand and Jeanneret, but is softer and visually lighter. It emphasizes certain sculptural elements, elevating visual aspects evident in much Brutalist design, but updated with an organic smoothness. It is more "cut" than it is "built", and its shape looks like it has been weathered naturally and then manipulated – the silhouette of the back suggests a giant shell that has been machined to create a striking squared-off hole in the center. The back and seat look like a single sculptural element, the horizontal and vertical planes meeting with pleasing curves.

CB-47 Brutus Armless Chair

W 18 3/4", 47.6 cm D 21", 53.4 cm H 29 1/2", 75 cm SH 17 3/4", 45.1 cm

CB-471 Brutus Armchair

W 23 5/8", 59.9 cm D 21", 53.4 cm H 29 1/2", 75 cm SH 17 3/4", 45.1 cm AH 26 1/4", 66.8 cm Wood: Solid Beech Solid White Oak Solid Walnut

Finish:

Ebonized black lacquer on Beech. Raw effect lacquer on White Oak. Hand rubbed Made in Italy. natural oil on Walnut, or hand rubbed black oil on Walnut.

Seat:

Natural Vienna Cane with double layer and reinforcing mesh, or highly elastic woven membrane suspension with dense foam upholstery and welt detail.









The Geometric Collection from BassamFellows celebrates the sublimity of pure geometry championed by the Wiener Werkstätte and the Bauhaus. The Geometric Chair elegantly combines a variety of materials in a single design. It features an ergonomically shaped seat carved from solid wood and a lightweight pellicle skin of Vienna caning. The nanoceramic coated tubular steel is wrapped with natural grain leather for high touch comfort and to conceal all welds, joinery, and seams, forming a signature element that runs through the Geometric Collection. Leather wrapping also provides extra comfort and support by connecting the two structural elements of the chair's tubular steel back. The chair's seat cushion features knife edge construction and inverted seams.

CB-450 Geometric Chair

W 23 3/4", 60.3 cm D 21 3/8", 54.3 cm H 30 1/2", 77.5 cm SH 18 1/2", 47 cm AH 26 3/8", 66.9 cm Wood: Solid Ash Solid White Oak Solid Walnut

Finish:

Ebonized black lacquer on Ash or bleached, white pigment, matte acrylic on Ash. Raw effect lacquer on White Oak. Hand rubbed natural oil on Walnut, or hand rubbed black oil on Walnut.

Frame:
Satin nickel, satin brass,
bronze, gunmetal,
copper or custom metal
nanoceramic coated
tubular steel.

Seat: Natural Vienna Cane with double layer and reinforcing mesh. Upholstery: Foam with inverted seam and knife edge with double topstitch.

Mantis Chair Chairs

2008









Inspired by the noble praying mantis, the signature stance and powerful limbs of this chair offers a study in contrasts. Strong and elegant, sharp and curved, thick and thin — the Mantis is sturdy and solid, yet visually light. Designer Craig Bassam conceived the chair to be a new American classic, an object that possessed measurable gravitas and wasn't overly indebted to the classic dining chairs associated with mid-century Europe. From certain angles, the Mantis Chair feels almost like a piece of sculpture. Carved entirely from solid wood, it is a new alternative to the classic and indestructible courthouse chair. Unlike many of its predecessors, however, comfort is at the forefront, with a commodious, ergonomically shaped seat. A hand-stitched leather cushion can be added to amplify both comfort and luxury.

CB-25 Mantis Chair

W 25 1/8", 63.8 cm D 21", 53.3 cm H 30 1/2", 77.5 cm SH 17 5/8", 44.8 cm AH 26 3/8", 67 cm Wood: Solid Ash Solid White Oak Solid Walnut Finish:
Ebonized black lacquer
on Ash or bleached, white
pigment, matte acrylic
on Ash. Raw effect lacquer
on White Oak. Hand rubbed
natural oil on Walnut,
or hand rubbed black oil
on Walnut.











The BassamFellows Ovoid Chair is a deceptively simple and casual chair derived from the pure geometry of elliptical forms. With a big sit despite a smaller footprint, Ovoid is the kind of pull-up chair that defines ease. With no sharp edges and no corners, the chair lends itself to random, organic layouts that encourage viewing, lounging or leaning in multiple directions. The chunky, sculptural wood base with elliptical legs suspends and floats the signature upholstered seat and back creating a clear separation of parts and contributing to a sense of lightness.

CB-61 Ovoid Chair

W 19 3/8", 49.2 cm D 22 3/8", 57 cm H 29 3/4", 75.6 cm SH 18 1/8", 46.2 cm Wood: Solid White Oak Solid Walnut

Finish:
Ebonized black lacquer on White Oak. Raw effect lacquer on White Oak. Hand rubbed natural oil on Walnut, or hand rubbed black oil on Walnut.

Upholstery: Foam upholstery with welt detail.

Petal Chair

2018









The BassamFellows Petal Chair is the most advanced 3D molded wood veneer chair ever put into commercial production. It takes some of its inspiration from Saarinen's Tulip chair, and also offers a dialogue with the history of the Charles and Ray Eames experiments. The super-shaped wood mimics the unfolding of flower petals, creating a comfortable ergonomic form. The back is wider at its top to provide support, while rolled waterfalls of shaped wood soften the edges. Petal's appeal is accentuated by the visual grain of the wood, which resembles the fine detail on a flower – the lines emanating outwards in the direction of a bloom.

CB-29M Petal Armless Chair Metal Base

W 19 3/4", 50.2 cm D 21 5/8", 55 cm H 30 3/8", 77.2 cm SH 18 1/4", 46.3 cm

CB-290M Petal Armchair Metal Base

W 23 7/8", 60.7 cm D 21 5/8", 55 cm H 30 3/8", 77.2 cm SH 18 1/4", 46.3 cm AH 24 7/8", 63.2 cm Shell: 3D White Oak Veneer 3D Walnut Veneer

Finish: Ebonized black lacquer on White Oak. Raw effect lacquer on White Oak. Natural lacquer on Walnut. Base: Tubular steel 4-leg base

(19mm) with smoke powder coat finish.

Made in Italy

Chairs









The BassamFellows Petal Chair is the most advanced 3D molded wood veneer chair ever put into commercial production. It takes some of its inspiration from Saarinen's Tulip chair, and also offers a dialogue with the history of the Charles and Ray Eames experiments. The super-shaped wood mimics the unfolding of flower petals, creating a comfortable ergonomic form. The back is wider at its top to provide support, while rolled waterfalls of shaped wood soften the edges. Petal's appeal is accentuated by the visual grain of the wood, which resembles the fine detail on a flower – the lines emanating outwards in the direction of a bloom.

CB-29 Petal Armless Chair

W 19 3/4", 50.2 cm D 21 5/8", 55 cm H 30 3/8", 77.2 cm SH 18 1/4", 46.3 cm

CB-290 Petal Armchair

W 23 7/8", 60.7 cm D 21 5/8", 55 cm H 30 3/8", 77.2 cm SH 18 1/4", 46.3 cm AH 24 7/8", 63.2 cm Shell: 3D White Oak Veneer 3D Walnut Veneer

Finish: Ebonized black lacquer on White Oak. Raw effect lacquer on White Oak. Natural lacquer on Walnut. Base: Solid White Oak or Solid Walnut. Base matches shell wood type and finish.

Made in Italy

Chairs

Petal Chair Chairs

2018









The BassamFellows Petal Chair is the most advanced 3D molded wood veneer chair ever put into commercial production. It takes some of its inspiration from Saarinen's Tulip chair, and also offers a dialogue with the history of the Charles and Ray Eames experiments. The super-shaped wood mimics the unfolding of flower petals, creating a comfortable ergonomic form. The back is wider at its top to provide support, while rolled waterfalls of shaped wood soften the edges. Petal's appeal is accentuated by the visual grain of the wood, which resembles the fine detail on a flower – the lines emanating outwards in the direction of a bloom.

CB-29SL Petal Armless Chair Sled Base

W 21 3/4", 55.3 cm D 21 5/8", 55 cm H 30 3/8", 77.2 cm SH 18 1/4", 46.3 cm Shell: 3D White Oak Veneer 3D Walnut Veneer

Finish: Ebonized black lacquer on White Oak. Raw effect lacquer on White Oak. Natural lacquer on Walnut. Base: Stacking sled base in solid steel rod (12mm) with smoke powder coat finish.

Chair stacks to 12 high with companion trolley.









The BassamFellows Pipe Chair has the striking silhouette and strength of an A-frame stance. The tubular stainless-steel structure holds solid wood seat and back panels that are carved in two directions. From the perspective of the sitter, the seat and back panels have carved, softened edges and are dished for ergonomic comfort while underneath, the panels are carved to integrate with the frame, melding two materials together – structure and wood. Originally the design brief required the chair to be stackable and appropriate for both indoor and outdoor use. The chair is stackable, limited to four high, and is available in outdoor versions in appropriate woods such as Teak or Iroko.

CB-58 Pipe Armless Chair

W 20 3/4", 52.8 cm D 21 7/8", 55.6 cm H 30 5/8", 77.7 cm SH 17 7/8", 45.4 cm

CB-580 Pipe Armchair

W 25 7/8", 65.8 cm D 21 7/8", 55.6 cm H 30 5/8", 77.7 cm SH 17 7/8", 45.4 cm AH 25 1/2", 64.9 cm Wood: Solid White Oak Solid Walnut

Finish:

Ebonized black lacquer on White Oak. Raw effect lacquer on White Oak. Hand rubbed natural oil on Walnut, or hand rubbed black oil on Walnut.

Base:

Chairs

Tubular stainless steel or tubular stainless steel with smoke powder coat finish included in base price, or satin nickel, satin brass, bronze, gunmetal, copper or custom metal nanoceramic coated tubular stainless steel.









The Spindle Chair was inspired by a visit to Louis Kahn's Exeter Library. Designer Craig Bassam's imagination was ignited when he noticed the traditional utilitarian chair juxtaposed against the powerful geometry of Kahn's building. Seduced by its elemental simplicity, Bassam wanted to offer a new take on the classic piece, a descendent of the classic English Windsor Chair. One first notices its weightless quality, which Bassam achieved by using metal for the chair's legs and spindles, giving the illusion of two floating surfaces. A counterpoint to the metal spindles is the chair's timber elements, including an ultra-comfortable ergonomic seat carved from solid wood.

CB-28S Spindle Chair

W 22 1/4", 56.6 cm D 21 3/8", 54.3 cm H 29 1/4", 74 cm SH 17 5/8", 44.8 cm AH 25 3/4", 65.4 cm Wood: Solid Ash Solid White Oak Solid Walnut

Finish:

Ebonized black lacquer on Ash or bleached, white pigment, matte acrylic on Ash. Raw effect lacquer on White Oak. Hand rubbed natural oil on Walnut, or hand rubbed black oil on Walnut. Base:

Tubular steel with black powder coat finish, or satin nickel, satin brass, bronze, gunmetal, copper or custom metal nanoceramic coated tubular steel, all with return swivel.









The Wedge Chair mixes visual simplicity with an involved technique: to achieve the angle silhouette that echoes the physicality of a sprinter at the starting blocks, the chair is supported by a pair of back legs that lean at 70 degrees, in contrast to the simple vertical lines at the front. The backrest is a key architectural aspect – cantilevered and supported by thin wooden armrests sculpted to be wider at the front for function and tapered away to as little as possible behind. The construction is more complicated than the shape appears – to achieve the elements of negative space and lightness we wanted, we embedded a steel support in the armrest and backrest.

CB-55 Wedge Chair

W 25", 63.4 cm D 24 1/8", 61.3 cm H 30 3/8", 77.1 cm SH 18", 46 cm AH 25 1/4", 64.1 cm Wood: Solid Ash Solid White Oak Solid Walnut

Finish:

Ebonized black lacquer on Ash or bleached, white pigment, matte acrylic on Ash. Raw effect lacquer on White Oak. Hand rubbed natural oil on Walnut, or hand rubbed black oil on Walnut. Upholstery: Foam upholstery with single topstitch.

Made in Italy

Chairs









Craig Bassam designed the Wood Frame Dining Collection to be remarkably lightweight and sophisticated without interfering with comfort. This was achieved by reducing the form of the chair to its essence – an exposed structural fine wood frame that integrates all elements of the chair, connecting seat, back and arms while creating a 'caged' effect. The wood elements produce the chair's distinctive side profile and back view, two of the most important angles of any dining chair when viewed around a table. The outer corners are softly rounded, a BassamFellows signature, and the exposed rear frame becomes both a handle to maneuver the chair without touching the upholstery and a convenient place to hang a jacket or sweater. Cushions have also been slimmed to the absolute minimum without sacrificing comfort. The backrest is structural but designed with a non-rigid upper frame to keep its profile as thin as possible while building in flex for movement.

CB-540 Wood Frame Armchair

W 24", 61 cm D 24 1/2", 62.2 cm H 31", 78.7 cm SH 18", 45.7 cm AH 25 1/2", 64 cm

CB-547 Wood Frame Armless Chair Petit

W 18", 45.6 cm D 23 3/4", 60.3 cm H 31", 78.7 cm SH 18", 45.7 cm Wood: Solid Ash Solid White Oak Solid Walnut

Finish:
Ebonized black lacquer
on Ash or bleached, white
pigment, matte acrylic
on Ash. Raw effect lacquer
on White Oak. Hand rubbed
natural oil on Walnut,
or hand rubbed black oil
on Walnut.

Upholstery: Dual density foam with inverted seams, tufted and welted.

Made in USA and Italy

LOUNGE CHAIRS

Jeometric Lounge Chair	41
Лantis Lounge Chair	42
Ovoid Lounge Chair	43
ebble Lounge Armchair	44
etal Armless Lounge Chair	46
etal Armless Lounge Chair Metal Base	45
etal Lounge Armchair	46
etal Lounge Armchair Metal Base	45
ipe Armless Lounge Chair	47
ipe Lounge Armchair	47
alon Club Chair	48
alon Ottoman	48
ling Club Chair	49
ling Ottoman	49
llink Lounge Chair	50
Vood Frame Low Back Lounge Chair	51
Vood Frame High Back Lounge Chair	51
Vood Frame Wing Back Lounge Chair	51
Vood Frame Ottoman	51

BassamFellows 40









The Geometric Collection from BassamFellows celebrates the sublimity of pure geometry championed by the Wiener Werkstätte and the Bauhaus. The Geometric Lounge Chair elegantly combines a variety of materials in a single design. It features an ergonomically shaped seat carved from solid wood and a lightweight pellicle skin of Vienna caning. The nanoceramic coated tubular steel is wrapped with natural grain leather for high touch comfort and to conceal all welds, joinery, and seams, forming a signature element that runs through the Geometric Collection. Leather wrapping also provides extra comfort and support by connecting the two structural elements of the chair's tubular steel back. Seat and back cushions feature knife edge construction and inverted seams.

CB-454 Geometric Lounge Chair

W 28 3/8", 72 cm D 28 3/8", 72 cm H 27 3/4", 70.5 cm SH 15 1/2", 39.5 cm Wood: Solid Ash Solid White Oak Solid Walnut

Finish:
Ebonized black lacquer
on Ash or bleached, white
pigment, matte acrylic
on Ash. Raw effect lacquer
on White Oak. Hand rubbed
natural oil on Walnut,
or hand rubbed black oil
on Walnut.

Frame:
Satin nickel, satin brass,
bronze, gunmetal,
copper or custom metal
nanoceramic coated
tubular steel.

Seat: Natural Vienna Cane with double layer and reinforcing mesh. Upholstery: Foam with inverted seam and knife edge with double topstitch.









Inspired by the noble praying mantis, the signature stance and powerful limbs of this chair offers a study in contrasts. Strong and elegant, sharp and curved, thick and thin — the Mantis is sturdy and solid, yet visually light. Designer Craig Bassam conceived the chair to be a new American classic, an object that possessed measurable gravitas and wasn't overly indebted to the classic dining chairs associated with mid-century Europe. From certain angles, the Mantis Lounge Chair feels almost like a piece of sculpture. Carved entirely from solid wood, it is a new alternative to the classic and indestructible courthouse chair. Unlike many of its predecessors, however, comfort is at the forefront, with a commodious, ergonomically shaped seat. A hand-stitched leather cushion can be added to amplify both comfort and luxury.

CB-250 Mantis Lounge Chair

W 27 1/2", 69.8 cm D 23 5/8", 60.2 cm H 27 3/8", 69.6 cm SH 14 7/8", 37.8 cm AH 23 1/8", 58.6 cm Wood: Solid Ash Solid White Oak Solid Walnut Finish:
Ebonized black lacquer
on Ash or bleached, white
pigment, matte acrylic
on Ash. Raw effect lacquer
on White Oak. Hand rubbed
natural oil on Walnut,
or hand rubbed black oil
on Walnut.

Made in Italy

Lounge Chairs









The BassamFellows Ovoid Lounge Chair is a deceptively simple and casual chair derived from the pure geometry of elliptical forms. With a big sit despite a smaller footprint, Ovoid is the kind of pull-up chair that defines ease. With no sharp edges and no corners, the chair lends itself to random, organic layouts that encourage viewing, lounging or leaning in multiple directions. The chunky, sculptural wood base with elliptical legs suspends and floats the signature upholstered seat and back creating a clear separation of parts and contributing to a sense of lightness.

CB-611 Ovoid Lounge Chair

W 25 1/4", 64.3 cm D 28 3/4", 73 cm H 28 5/8", 72.8 cm SH 15 3/4", 40 cm Wood: Solid White Oak Solid Walnut

Finish:
Ebonized black lacquer on White Oak. Raw effect lacquer on White Oak. Hand rubbed natural oil on Walnut, or hand rubbed black oil on Walnut.

Upholstery: Foam upholstery with welt detail.









The BassamFellows Pebble Collection was inspired by a single simple pebble. Architect, Craig Bassam found himself returning again and again to a small, pleasingly shaped pebble he had picked up while walking on the beach on Cape Cod. It had been sitting on his desk for some time and served as a kind of organic stress ball – something tactile and pleasing to turn around in his hand, but also to inspire visually, like a kind of incidental, miniature Henry Moore. The Pebble Lounge Armchair, which harks back to the object that still sits on Craig Bassam's desk, is an ample, fully carved wood chair – both highly tactile and grounding.

CB-630 Pebble Lounge Armchair

W 29", 73.7 cm D 24 1/4", 61.5 cm H 27 1/2", 69.8 cm SH 15 1/2", 39.2 cm AH 23 1/2", 59.7 cm Wood: Solid White Oak Solid Walnut

Finish:
Ebonized black lacquer
on White Oak. Raw effect
lacquer on White Oak. Hand
rubbed natural oil on Walnut,
or hand rubbed black oil
on Walnut.









The BassamFellows Petal Chair is the most advanced 3D molded wood veneer chair ever put into commercial production. It takes some of its inspiration from Saarinen's Tulip chair, and also offers a dialogue with the history of the Charles and Ray Eames experiments. The super-shaped wood mimics the unfolding of flower petals, creating a comfortable ergonomic form. The back is wider at its top to provide support, while rolled waterfalls of shaped wood soften the edges. Petal's appeal is accentuated by the visual grain of the wood, which resembles the fine detail on a flower – the lines emanating outwards in the direction of a bloom.

CB-294M Petal Armless Lounge Chair Metal Base

W 22 1/2", 57.1 cm D 25 1/2", 64.8 cm H 26 5/8", 67.5 cm SH 16 3/4", 42.5 cm

CB-295M Petal Lounge Armchair Metal Base

W 27 1/8", 68.9 cm D 25 1/2", 64.8 cm H 26 5/8", 67.5 cm SH 16 3/4", 42.5 cm AH 21 7/8", 55.5 cm Shell: 3D White Oak Veneer 3D Walnut Veneer

Finish: Ebonized black lacquer on White Oak. Raw effect lacquer on White Oak. Natural lacquer on Walnut. Base: Tubular steel 4-leg base (19mm) with smoke powder coat finish.

Upholstery: Optional, removable seat pad with dense foam and welt detail.

Made in Italy

Lounge Chairs









The BassamFellows Petal Chair is the most advanced 3D molded wood veneer chair ever put into commercial production. It takes some of its inspiration from Saarinen's Tulip chair, and also offers a dialogue with the history of the Charles and Ray Eames experiments. The super-shaped wood mimics the unfolding of flower petals, creating a comfortable ergonomic form. The back is wider at its top to provide support, while rolled waterfalls of shaped wood soften the edges. Petal's appeal is accentuated by the visual grain of the wood, which resembles the fine detail on a flower – the lines emanating outwards in the direction of a bloom.

CB-294 Petal Armless Lounge Chair

W 22 1/2", 57.1 cm D 25 1/2", 64.8 cm H 26 5/8", 67.5 cm SH 16 3/4", 42.5 cm

CB-295 Petal Lounge Armchair

W 27 1/8", 68.9 cm D 25 1/2", 64.8 cm H 26 5/8", 67.5 cm SH 16 3/4", 42.5 cm AH 21 7/8", 55.5 cm Shell: 3D White Oak Veneer 3D Walnut Veneer

Finish: Ebonized black lacquer on White Oak. Raw effect lacquer on White Oak. Natural lacquer on Walnut. Base: Solid White Oak or Solid Walnut. Base matches shell wood type and finish.

Upholstery: Optional, removable seat pad with dense foam and welt detail.









The BassamFellows Pipe Chair has the striking silhouette and strength of an A-frame stance. The tubular stainless-steel structure holds solid wood seat and back panels that are carved in two directions. From the perspective of the sitter, the seat and back panels have carved, softened edges and are dished for ergonomic comfort while underneath, the panels are carved to integrate with the frame, melding two materials together – structure and wood. Originally the design brief required the chair to be stackable and appropriate for both indoor and outdoor use. The chair is stackable, limited to four high, and is available in outdoor versions in appropriate woods such as Teak or Iroko.

CB-584 Pipe Armless Lounge Chair

W 21 3/8", 54.2 cm D 24 1/8", 61.5 cm H 27 3/4", 70.5 cm SH 16 5/8", 42.3 cm

CB-585 Pipe Lounge Armchair

W 28 1/4", 71.9 cm D 24 1/8", 61.5 cm H 27 3/4", 70.5 cm SH 16 5/8", 42.3 cm AH 23 1/8", 58.8 cm Wood: Solid White Oak Solid Walnut

Finish:
Ebonized black lacquer on
White Oak. Raw effect
lacquer on White Oak. Hand
rubbed natural oil on Walnut,
or hand rubbed black oil
on Walnut.

Base:

Tubular stainless steel or tubular stainless steel with smoke powder coat finish included in base price, or satin nickel, satin brass, bronze, gunmetal, copper or custom metal nanoceramic coated tubular stainless steel.







The Salon Lounge Collection was conceived to fit harmoniously within any setting where conversation flows and convivality is encouraged. Taken together or individually, the versatile pieces can be arranged in an assortment of layouts, ranging from anterooms and lobbies to guest bedrooms and hallways. In larger rooms, where their petit footprint makes them ideal for use in multiples, the Salon pieces can be arranged in the round or clustered with ottomans to create discrete seating areas. In silhouette, the Salon series evinces a certain gentlemanly brio; like a classically tailored topcoat that camouflages a feather light quilted lining. This visual illusion has been achieved through BassamFellows signature layering system, which features thin, down, feather and fiber-filled seat toppers and lumbar and bolster cushions, which are baffled inside to retain their structure and comfort.

CB-561 Salon Club Chair

W 27", 68.5 cm D 28 1/2", 72.4 cm H 27 1/4", 69.2 cm SH 17", 43 cm AH 22 1/2", 57.2 cm

CB-560 Salon Ottoman

W 24", 61 cm D 24", 61 cm H 15", 38 cm







The design vocabulary of the Sling Chair is analogous to BassamFellows' Wood Frame series: a seat engineered for comfort is suspended in a cubic frame, with a reclining back pitched to an angle that allows for both engagement and repose. BassamFellows pushes the structural boundaries in its designs while elevating design details to rarefied moments that quietly radiate true craftsmanship. The Sling Chair exemplifies this balance by pairing exceptionally soft and noble leather cushioning, filled with feather and down, with a lithesome four-post wood and steel structure. Nanoceramic coated steel tubes form a structural cage that supports a sling hammock of stitched leather straps anchored at the chair's top rail and seat deck.

CB-570 Sling Club Chair

W 34", 86.3 cm D 35 1/2", 90.2 cm H 30 1/2", 77.5 cm SH 16 3/4", 42.5 cm

CB-571 Sling Ottoman

W 30 1/2", 77.5 cm D 22 1/2", 57 cm H 18 1/4", 46.4 cm Wood: Solid Ash Solid White Oak Solid Walnut

Finish:

on Walnut.

Ebonized black lacquer on Ash or bleached, white pigment, matte acrylic on Ash. Raw effect lacquer on White Oak. Hand rubbed natural oil on Walnut,

or hand rubbed black oil

Frame:
Solid wood posts with
tubular steel crossbeams
in satin nickel, satin
brass, bronze, gunmetal,
copper or custom metal
nanoceramic coated

Suspension:
Double layer belting leather.

tubular steel.

Upholstery: Feather and down cushions. Double topstitch detail.







The BassamFellows Slink Lounge Chair is a contemporary take on a slipper chair. It takes some of its inspiration from classic automobiles. The bucket seat shape and thin padded shell appears to roll and have movement, giving Slink its name. The chair's base utilizes carved solid wood members that taper inward under the seat, much like an automotive chassis – providing exceptional strength while disappearing from view. Upholstery detailing features a signature welt and no seaming for a minimal, yet luxurious look.

CB-621 Slink Lounge Chair

W 22 7/8", 58.8 cm D 26 1/4", 66.6 cm H 29 3/8", 74.8 cm SH 15 3/4", 40 cm Wood: Solid White Oak Solid Walnut

Finish:
Ebonized black lacquer
on White Oak. Raw effect
lacquer on White Oak. Hand
rubbed natural oil on Walnut,
or hand rubbed black oil
on Walnut.

Upholstery: Foam upholstery. Carved CARB2 plywood inner shell. Welt detail.









"Living in a glass house makes you design pieces to look immaculate from every angle," says Craig Bassam, who designed the BassamFellows Wood Frame Lounge Collection for his own home. Despite being conceived 'in the round,' the lounges are infinitely adaptable pieces, appearing as chic in downtown Manhattan lofts as they do in Connecticut modernist homes. This versatility is the result of the lounge's rigorously conceived form, which deconstructs the bulkiness of traditional lounge seating. As such, the form is reduced to its essence — an exposed structural wood frame elevated to fine cabinetry and a system of thin, layered cushions for ultimate comfort. Within its minimal profile are seat and back cushions comprised of a variable density foam core surrounded by plush down and feather pillows that are hand sewn, tufted and welted. Lumbar and bolster cushions are comprised of down and feather fill.

CB-50 Low Back Lounge Chair

W 29 1/2", 75 cm D 33 1/2", 85 cm H 28 1/2", 72.4 cm SH 16", 40.6 cm AH 20", 50.8 cm

CB-510 High Back Lounge Chair

W 29 1/2", 75 cm D 33 1/2", 85 cm H 37 1/2", 95.2 cm SH 16", 40.6 cm AH 20", 50.8 cm

CB-51 Wing Back Lounge Chair

W 29 1/2", 75 cm D 33 1/2", 85 cm H 42", 106.7 cm SH 16", 40.6 cm AH 20", 50.8 cm

CB-511 Ottoman

W 23 1/4", 59 cm D 20", 50.8 cm H 12", 30.5 cm Wood: Solid Ash Solid White Oak Solid Walnut

Finish:
Ebonized black lacquer
on Ash or bleached, white
pigment, matte acrylic
on Ash. Raw effect lacquer
on White Oak. Hand rubbed
natural oil on Walnut,
or hand rubbed black oil
on Walnut

Upholstery:
Seat and back cushions
comprised of variable
density foam surrounded
by feather and down.
Lumbar and bolster cushions
comprised of feather and
down and feature hand
sewn leather lacing details

Made in USA and Italy

DAYBEDS AND BENCHES

Daybed	53
Daybench	54
Dining Bench Petit	55
Dining Bench Long	55
Geometric Daybed	56
Museum Bench (Full Cushion)	57
Museum Bench	
(2/3 cushion and a removable tray)	57
Slat Bench	58
Slat Bench Long	58
Stripe Bench	59







Described covetously by The New York Times as a "solitary indulgence," the BassamFellows Daybed is more than a piece of furniture - it's an obsession. While a sofa is made to accommodate multiple parties, the Daybed is made for one alone—an experience that elevates the mundane to the glamorous. It is the ultimate expression of sensual luxury. The Daybed occupies a deservedly distinguished place in the history of furniture design and over the years it has become an important modernist staple. The BassamFellows Daybed is an evolution of that tradition with a solid wood frame constructed by expert cabinetmakers and an 'achingly soft' leather cushion. Hand sewn from four separate panels of leather, each cushion is padded with all-natural down filling for softness and edge-banded foam for sharpness. A separate headrest cushion is detachable and an oxidized brass back support mechanism adjusts to three different positions.

CB-41 Daybed

W 76 3/8", 194 cm D 33", 84 cm H 11 3/4", 30 cm Wood: Solid Ash Solid White Oak Solid Walnut Sold Teak Finish:
Ebonized black lacquer
on Ash or bleached, white
pigment, matte acrylic
on Ash. Raw effect lacquer
on White Oak. Hand rubbed
natural oil on Walnut,
or hand rubbed black oil
on Walnut. Hand rubbed
outdoor oil with UV
protection on Teak.

Upholstery:
Dual density foam with
edge banding, topped with
feather and down. Inverted
seam detail. Outdoor
cushion available.

Seat Deck: Solid wood slats with solid brass adjustable backrest.

Daybench Daybeds and Benches

2014





One of BassamFellows' most recognized and coveted items, the Daybed, includes a wider collection of bench options – height adjusted for different uses both for dining and lounging and without a reclining back support. The benches have the same solid wood frame construction with solid wood slats and 'achingly soft' leather cushions. Hand sewn from separate panels of leather, each cushion is padded with all-natural down filling for softness and edge-banded foam for sharpness.

CB-42 Daybench

W 76 3/8", 194 cm D 33", 84 cm H 15 3/4", 40 cm Wood: Solid Ash Solid White Oak Solid Walnut Finish:
Ebonized black lacquer
on Ash or bleached, white
pigment, matte acrylic
on Ash. Raw effect lacquer
on White Oak. Hand rubbed
natural oil on Walnut,
or hand rubbed black oil
on Walnut.

Upholstery: Dual density foam with edge banding, topped with feather and down. Inverted seam detail.

Seat Deck: Solid wood slats.





One of BassamFellows' most recognized and coveted items, the Daybed, includes a wider collection of bench options – height adjusted for different uses both for dining and lounging and without a reclining back support. The benches have the same solid wood frame construction with solid wood slats and 'achingly soft' leather cushions. Hand sewn from separate panels of leather, each cushion is padded with all-natural down filling for softness and edge-banded foam for sharpness.

CB-40 Dining Bench Petit

W 64 1/2", 164 cm D 17 1/4", 44 cm H 17 3/4", 45 cm

CB-40L Dining Bench Long

W 79 1/2", 202 cm D 17 1/4", 44 cm H 17 3/4", 45 cm Wood: Solid Ash Solid White Oak Solid Walnut Finish:
Ebonized black lacquer
on Ash or bleached, white
pigment, matte acrylic
on Ash. Raw effect lacquer
on White Oak. Hand rubbed
natural oil on Walnut,
or hand rubbed black oil
on Walnut.

Upholstery:
Dual density foam with
edge banding, topped with
feather and down. Inverted
seam detail.

Seat Deck: Solid wood slats.





The Geometric Colection celebrates the sublimity of pure geometry championed by the Wiener Werkstätte and the Bauhaus. The Geometric Daybed's seat deck is comprised of a wood frame with pegged slats engineered to allow for variable flex. The tubular steel base creates a continuous arc that holds leather cushions made of dual-density foam for comfort and support. Leather-upholstered cushioning is precision-crafted to fit securely and snugly within the tubular steel armature. Tufted cushions feature cross-angle seams that radiate from the tuft to align with the posts of the tubular steel structure, a gesture that highlights the design's overall geometry, linking back to the importance of linearity and architectural draftsmanship inherent in BassamFellows' work.

CB-457 Geometric Daybed

W 82", 208.5 cm D 33 5/8", 88.5 cm SH 13 1/8", 33.4 cm Wood: Solid Ash Solid White Oak Solid Walnut

Finish:

Ebonized black lacquer on Ash or bleached, white pigment, matte acrylic on Ash. Raw effect lacquer on White Oak. Hand rubbed natural oil on Walnut, or hand rubbed black oil on Walnut. Base:
Satin nickel, satin brass, bronze, gunmetal, copper or custom metal nanoceramic coated tubular steel.

Seat Deck: Solid wood seat deck with pegged solid wood slats. Upholstery: Foam with inverted seam and knife edge with double topstitch.

Museum Bench
Daybeds and Benches

2000





A fresh approach to the classic museum bench, BassamFellows' version is a sophisticated hybrid, ingeniously constructed using two separate frames, one made in hand-worked brass and the other in solid wood. The inner brass frame buttresses the bench's generous horizontal span, giving it balance and strength. Both frames are plainly visible to underscore the piece's structural integrity and synthesis of natural material. As with all the solid wood elements, precisely keyed joinery details emphasize the luxury of craft. The design of the Museum Bench allows for multiple configurations. The outer wood frame can hold a seating cushion or tray, depending on the desired use.

CB-31 Museum Bench (full cushion)

W 66 3/8", 168.5 cm D 16 1/2", 42 cm SH 15 1/8", 38.5 cm

CB-31B Museum Bench (2/3 cushion and a removable CB-12 Tray)

W 66 3/8", 168.5 cm D 16 1/2", 42 cm H 16 1/2", 42 cm SH 15 1/8", 38.5 cm Wood: Solid Ash Solid White Oak Solid Walnut Finish: Ebonized black lacquer on Ash or bleached, white pigment, matte acrylic

on Ash. Raw effect lacquer on White Oak. Hand rubbed penetrating polyurethane on Walnut. Carved, solid wood frame with oxidized brass inner frame.

Upholstery: Foam with edge banding. Single topstitch detail.

Made in USA

Frame:

Slat Bench Daybeds and Benches

2008





Infusing a soft humanistic character into this adaptive furniture essential, the BassamFellows Slat Bench was originally designed for a luxury hotel group. Conceived to meet the needs of a variety of environments, from highly trafficked commercial spaces to homes, the solid wood bench is a study in crafted simplicity and structural honesty. Solid wood beams form continuous lines; legs meld seamlessly into parallel slats spanning the bench's generous length. The resulting effect is one of both gravitas and surprising levity.

CB-39 Slat Bench

W 48", 122 cm D 16", 40.6 cm H 16", 40.6 cm SH 17", 43 cm

CB-39L Slat Bench Long

W 76", 193 cm D 16", 40.6 cm H 16", 40.6 cm SH 17", 43 cm Wood: Solid Ash Solid White Oak Solid Walnut Finish:
Ebonized black lacquer
on Ash or bleached, white
pigment, matte acrylic
on Ash. Raw effect lacquer
on White Oak. Hand rubbed
natural oil on Walnut,
or hand rubbed black oil
on Walnut.

Carved, solid wood slats.

Upholstery: Foam with edge banding. Single topstitch detail.

Stripe Bench

Daybeds and Benches

2008





Echoing its striking graphic effect, the Stripe Bench is a companion piece to the Stripe Table Collection. The bench is also made from alternating planks of solid Teak, Ash, and Walnut to create a "stripe" effect, adding a bold graphic punch to the simple, architectural base. (The plank top is also available in a single wood type, if desired). The top is carved to hold an optional seat cushion. Like other items in the Stripe Collection, the Stripe Bench evinces the BassamFellows 'minimal artisanal' ethos, displaying a contemporary, minimal profile whilst celebrating the integrity of natural materials.

CB-345 Stripe Bench

W 63", 160 cm D 18 7/8", 48 cm H 15 3/8", 39.1 cm SH 15 7/8", 40.3 cm Wood: Solid Ash Solid White Oak Solid Walnut

Finish:

Hand rubbed penetrating polyurethane on Combination, Teak, Walnut or Ash. Ebonized black lacquer on Ash or bleached, white pigment, matte acrylic on Ash. Hand rubbed penetrating polyurethane on Walnut. Hand rubbed penetrating polyurethane on Teak.

Base:

Hand rubbed penetrating polyurethane on Ash, Ebonized black lacquer on Ash or bleached, white pigment, matte acrylic on Ash.

Carved, solid wood plank seat and solid wood base.

Upholstery: Foam with edge banding. Single topstitch detail.

Collection

SOFAS

Asymmetric Righthand/	6.1
Lefthand Large Sofa	61
Armless Asymmetric Large Sofa	61
With Arms Asymmetric Large Sofa	61
Asymmetric Righthand Corner/	
Lefthand Corner Large Sofa	61
Asymmetric Righthand/	
Lefthand Medium Sofa	62
Armless Asymmetric Medium Sofa	62
With Arms Asymmetric Medium Sofa	62
Asymmetric Righthand Corner/	
Lefthand Corner Medium Sofa	62
Asymmetric Righthand/	
Lefthand Small Sofa	63
Armless Asymmetric Small Sofa	63
Asymmetric Righthand/	
Lefthand Chaise	63
Asymmetric Ottoman	63
Salon Settee	64
Salon Sofa	64
Wood Frame Low Back Settee	65
Wood Frame High Back Settee	65
Wood Frame Wing Back Settee	65
Wood Frame Low Back Sofa	66
Wood Frame High Back Sofa	66
Wood Frame Wing Back Sofa	66
VVOOG I TAITIC VVIIIG DACK SOIA	00

BassamFellows 60





Designer Craig Bassam conceived the BassamFellows Asymmetric Sofa when he began looking for a stylish, scalable sofa that would be suitable for his personal study. He wanted a piece that would harmonize two competing needs – a sofa that would work during collaborative meetings whilst being appropriate for personal contemplation. Asymmetric is the quintessential landscape sofa group, which achieves asymmetrical or informal balance using closed and open elements that appear divergent, but carry equal visual weight. The group consists of three different lengths of sofa units, a corner unit, a chaise, and an ottoman. The planning module allows for a multitude of layout arrangements from a typical sofa format to landscape configurations where armed, armless, and backless elements can be combined to vary the horizon line of the piece and open it up to the room. Regardless of its configuration, the Asymmetric offers a supremely comfortable sit.

CB-696R Righthand CB-696L Lefthand Asymmetric Large Sofa

W 97 1/4", 247 cm D 32", 81.2 cm H 28 1/2", 72.4 cm SH 16", 40.5 cm AH 22 1/2", 57.2 cm

CB-696 Armless Asymmetric Large Sofa

W 96", 244 cm D 32", 81.2 cm H 28 1/2", 72.4 cm SH 16", 40.5 cm

CB-696A With Arms Asymmetric Large Sofa

Wood:

Solid Ash

Solid White Oak

Solid Walnut

W 98 1/2", 250.2 cm D 32", 81.2 cm H 28 1/2", 72.4 cm SH 16", 40.5 cm AH 22 1/2", 57.2 cm

CB-696CR Righthand Corner CB-696CL Lefthand Corner Asymmetric Large Sofa

W 97 1/4", 247 cm D 32", 81.2 cm H 28 1/2", 72.4 cm SH 16", 40.5 cm AH 22 1/2", 57.2 cm

Finish: Eboniz on Asl

Ebonized black lacquer on Ash or bleached, white pigment, matte acrylic on Ash. Raw effect lacquer on White Oak. Natural lacquer on Walnut.

Upholstery:
Multilayered plywood inner
frame; seat support with
a combination of foam
and memory foam; arm,
back and seat cushions in
fiber, feather, and down.





Designer Craig Bassam conceived the BassamFellows Asymmetric Sofa when he began looking for a stylish, scalable sofa that would be suitable for his personal study. He wanted a piece that would harmonize two competing needs – a sofa that would work during collaborative meetings whilst being appropriate for personal contemplation. Asymmetric is the quintessential landscape sofa group, which achieves asymmetrical or informal balance using closed and open elements that appear divergent, but carry equal visual weight. The group consists of three different lengths of sofa units, a corner unit, a chaise, and an ottoman. The planning module allows for a multitude of layout arrangements from a typical sofa format to landscape configurations where armed, armless, and backless elements can be combined to vary the horizon line of the piece and open it up to the room. Regardless of its configuration, the Asymmetric offers a supremely comfortable sit.

CB-680R Righthand CB-680L Lefthand Asymmetric Medium Sofa

W 81 1/4", 206.4 cm D 32", 81.2 cm H 28 1/2", 72.4 cm SH 16", 40.5 cm AH 22 1/2", 57.2 cm

CB-680 Armless Asymmetric Medium Sofa

W 80", 203.2 cm D 32", 81.2 cm H 28 1/2", 72.4 cm SH 16", 40.5 cm

CB-680A With Arms Asymmetric Medium Sofa

Wood:

Solid Ash

Solid White Oak

Solid Walnut

W 82 1/2", 209.5 cm D 32", 81.2 cm H 28 1/2", 72.4 cm SH 16", 40.5 cm AH 22 1/2", 57.2 cm

CB-680CR Righthand Corner CB-680CL Lefthand Corner Asymmetric Medium Sofa

W 80", 203.2 cm D 32", 81.2 cm H 28 1/2", 72.4 cm SH 16", 40.5 cm

Finish: Eboniz

Ebonized black lacquer on Ash or bleached, white pigment, matte acrylic on Ash. Raw effect lacquer on White Oak. Natural lacquer on Walnut. Upholstery:
Multilayered plywood inner
frame; seat support with
a combination of foam
and memory foam; arm,
back and seat cushions in
fiber, feather, and down.





Designer Craig Bassam conceived the BassamFellows Asymmetric Sofa when he began looking for a stylish, scalable sofa that would be suitable for his personal study. He wanted a piece that would harmonize two competing needs – a sofa that would work during collaborative meetings whilst being appropriate for personal contemplation. Asymmetric is the quintessential landscape sofa group, which achieves asymmetrical or informal balance using closed and open elements that appear divergent, but carry equal visual weight. The group consists of three different lengths of sofa units, a corner unit, a chaise, and an ottoman. The planning module allows for a multitude of layout arrangements from a typical sofa format to landscape configurations where armed, armless, and backless elements can be combined to vary the horizon line of the piece and open it up to the room. Regardless of its configuration, the Asymmetric offers a supremely comfortable sit.

CB-664R Righthand CB-664L Lefthand Asymmetric Small Sofa

W 65 1/4", 165.7 cm D 32", 81.2 cm H 28 1/2", 72.4 cm SH 16", 40.5 cm AH 22 1/2", 57.2 cm

CB-664 Armless Asymmetric Small Sofa

W 64", 162.6 cm D 32", 81.2 cm H 28 1/2", 72.4 cm SH 16", 40.5 cm

CB-664CHR Righthand CB-664CHL Lefthand Asymmetric Chaise

W 64", 162.6 cm D 33 1/4", 84.5 cm H 28 1/2", 72.4 cm SH 16", 40.5 cm AH 22 1/2", 57.2 cm

CB-632F Asymmetric Ottoman

D 32", 81.2 cm D 32", 81.2 cm H 16", 40.5 cm SH 16", 40.5 cm Wood: Solid Ash Solid White Oak Solid Walnut

Finish:
Ebonized black lacquer
on Ash or bleached, white
pigment, matte acrylic
on Ash. Raw effect lacquer
on White Oak. Natural
lacquer on Walnut.

Upholstery:
Multilayered plywood inner
frame; seat support with
a combination of foam
and memory foam; arm,
back and seat cushions in
fiber, feather, and down.





The Salon Lounge Collection was conceived to fit harmoniously within any setting where conversation flows and convivality is encouraged. Taken together or individually, the versatile pieces can be arranged in an assortment of layouts, ranging from anterooms and lobbies to guest bedrooms and hallways. In larger rooms, where their petit footprint makes them ideal for use in multiples, the Salon pieces can be arranged in the round or clustered with ottomans to create discrete seating areas. In silhouette, the Salon series evinces a certain gentlemanly brio; like a classically tailored topcoat that camouflages a feather light quilted lining. This visual illusion has been achieved through BassamFellows signature layering system, which features thin, down, feather and fiber-filled seat toppers and lumbar and bolster cushions, which are baffled inside to retain their structure and comfort.

CB-562 Salon Settee

W 51", 129.5 cm D 28 1/2", 72.4 cm H 27 1/4", 69.2 cm SH 17", 43 cm AH 22 1/2", 57.2 cm

CB-563 Salon Sofa

W 75", 190.5 cm D 28 1/2", 72.4 cm H 27 1/4", 69.2 cm SH 17", 43 cm AH 22 1/2", 57.2 cm



"Living in a glass house makes you design pieces to look immaculate from every angle," says Craig Bassam, who designed the BassamFellows Wood Frame Lounge Collection for his own home. Despite being conceived 'in the round,' the lounges are infinitely adaptable pieces, appearing as chic in downtown Manhattan lofts as they do in Connecticut modernist homes. This versatility is the result of the lounge's rigorously conceived form, which deconstructs the bulkiness of traditional lounge seating. As such, the form is reduced to its essence — an exposed structural wood frame elevated to fine cabinetry and a system of thin, layered cushions for ultimate comfort. Within its minimal profile are seat and back cushions comprised of a variable density foam core surrounded by plush down and feather pillows that are hand sewn, tufted and welted. Lumbar and bolster cushions are comprised of down and feather fill.

CB-52 Low Back Settee

W 55 1/2", 141 cm D 33 1/2", 85 cm H 28 1/2", 72.4 cm SH 16", 40.6 cm AH 20", 50.8 cm

CB-512 High Back Settee

W 55 1/2", 141 cm D 33 1/2", 85 cm H 37 1/2", 95.2 cm SH 16", 40.6 cm AH 20", 50.8 cm

CB-522 Wing Back Settee

W 55 1/2", 141 cm D 33 1/2", 85 cm H 42", 106.7 cm SH 16", 40.6 cm AH 20", 50.8 cm Wood: Solid Ash Solid White Oak Solid Walnut

bonized black lacquer on Ash or bleached, white pigment, matte acrylic on Ash. Raw effect lacquer on White Oak. Hand rubbed natural oil on Walnut, or hand rubbed black oil on Walnut Upholstery:
Seat and back cushions
comprised of variable
density foam surrounded
by feather and down.
Lumbar and bolster cushions
comprised of feather and
down and feature hand
sewn leather lacing details

Made in USA and Italy





"Living in a glass house makes you design pieces to look immaculate from every angle," says Craig Bassam, who designed the BassamFellows Wood Frame Lounge Collection for his own home. Despite being conceived 'in the round,' the lounges are infinitely adaptable pieces, appearing as chic in downtown Manhattan lofts as they do in Connecticut modernist homes. This versatility is the result of the lounge's rigorously conceived form, which deconstructs the bulkiness of traditional lounge seating. As such, the form is reduced to its essence — an exposed structural wood frame elevated to fine cabinetry and a system of thin, layered cushions for ultimate comfort. Within its minimal profile are seat and back cushions comprised of a variable density foam core surrounded by plush down and feather pillows that are hand sewn, tufted and welted. Lumbar and bolster cushions are comprised of down and feather fill.

CB-53 Low Back Sofa

W 81 1/2", 207 cm D 33 1/2", 85 cm H 28 1/2", 72.4 cm SH 16", 40.6 cm AH 20", 50.8 cm

CB-513 High Back Sofa

W 81 1/2", 207 cm D 33 1/2", 85 cm H 37 1/2", 95.2 cm SH 16", 40.6 cm AH 20", 50.8 cm

CB-533 Wing Back Sofa

W 81 1/2", 207 cm D 33 1/2", 85 cm H 42", 106.7 cm SH 16", 40.6 cm AH 20", 50.8 cm Wood: Solid Ash Solid White Oak Solid Walnut

Finish:

Ebonized black lacquer on Ash or bleached, white pigment, matte acrylic on Ash. Raw effect lacquer on White Oak. Hand rubbed natural oil on Walnut, or hand rubbed black oil on Walnut. Upholstery:
Seat and back cushions
comprised of variable
density foam surrounded
by feather and down.
Lumbar and bolster cushions
comprised of feather and
down and feature hand
sewn leather lacing details

Made in USA and Italy

Asymmetric Side Table Asymmetric Side Table Asymmetric Side Table Asymmetric Side Table Circular Coffee Table Circular Coffee Table Circular Side Coffee Table Circular Side Table Circular Side Table Circular Side Table Circular Side Table Plank Side Table Plank Side Table Plank Side Table

Asymmetric Side Table	68
Asymmetric Side/Coffee Table	68
Asymmetric Coffee Table	68
Circular Coffee Table	69
Circular Coffee Table Large	69
Circular Side Coffee Table	69
Circular Side Table	70
Plank Side Table	71
Plank Coffee Table Short	71
Plank Coffee Table	71
Plank Coffee Table Square	72
Plank Console Table Short	73
Plank Console Table	73
Spoke Side Table	74
Spoke Coffee Table	74
Stripe Coffee Table	75
Tray Rack Side Table	76
Trigon Pedestal Side Table	77
Trigon Side Table	78
Trigon Side Table	78
Quad Coffee Table	78

BassamFellows 67





Designer Craig Bassam conceived the BassamFellows Asymmetric Sofa when he began looking for a stylish, scalable sofa that would be suitable for his personal study. He wanted a piece that would harmonize two competing needs – a sofa that would work during collaborative meetings whilst being appropriate for personal contemplation. This thinking led to the creation of the Asymmetric, the quintessential landscape sofa group. The group consists of three different lengths of sofa units, a corner unit, a chaise, and an ottoman. The Asymmetric Table Collection expands the planning options with three table sizes designed to work with the sofa modules. The tables can be used as end tables, to turn a corner, between sofa sections – or simply on their own. The top is carved from solid wood with a subtle edge detail borrowed from tray tables while the carved solid wood blade-like legs give the piece muscular lightness.

CB-632T Asymmetric Side Table

W 32", 81.2 cm D 32", 81.2 cm H 16 1/4", 41.2 cm T 1 1/2", 3 cm

CB-648T Asymmetric Side/ Coffee Table

W 48", 122 cm D 32", 81.2 cm H 16 1/4", 41.2 cm T 1 1/2", 3 cm

CB-664T Asymmetric Coffee Table

W 64", 162.6 cm D 32", 81.2 cm H 16 1/4", 41.2 cm T 1 1/2", 3 cm Wood: Solid Ash Solid White Oak Solid Walnut Finish:
Ebonized black lacquer
on Ash or bleached, white
pigment, matte acrylic on
Ash. Raw effect lacquer on
White Oak. Hand rubbed
natural oil on Walnut,
or hand rubbed black oil
on Walnut.

Carved, solid wood.





The Circular Table Collection marries pure geometry with high craft. From above, the piece emanates a strong geometric identity given that the circle is divided equally into wedge shapes with the grain of the wood radiating from the center. The tabletop is cut into three equal segments separated by a reveal and held together on the underside with a solid stainless-steel ring. The reveal allows the pie-shaped solid wood wedges to move freely with variations in humidity eliminating warping and splitting. A sturdy but agile floating presence is created by the table's base, made from circular sections of solid stainless steel- not hollow tubing allowing the legs to be bent to the tightest possible radius for elegance and sophistication.

CB-36 Circular Coffee Table

W 31 1/2", 80 cm D 31 1/2", 80 cm H 17 3/4", 45 cm T 3/4", 2 cm

CB-361 Circular Coffee Table Large

W 35 1/2", 90 cm D 35 1/2", 90 cm H 13 3/4", 35 cm T 3/4", 2 cm

CB-37-60 Circular Side Coffee Table

W 23 5/8", 60 cm D 23 5/8", 60 cm H 15 3/4", 40 cm T 3/4", 2 cm

Wood: Solid Ash Solid White Oak Solid Walnut

Finish:

Ebonized black lacquer on Ash or bleached, white pigment, matte acrylic on Ash. Raw effect lacquer on White Oak. Hand rubbed natural oil on Walnut, or hand rubbed black oil on Walnut.

Top: Solid wood. Base:

Solid stainless steel, or solid stainless steel with black powder coat finish, or satin nickel, satin brass, bronze, gunmetal, copper or custom metal nanoceramic coated solid stainless steel.









The Circular Table Collection marries pure geometry with high craft. From above, the piece emanates a strong geometric identity given that the circle is divided equally into wedge shapes with the grain of the wood radiating from the center. The tabletop is cut into three equal segments separated by a reveal and held together on the underside with a stainless-steel ring. The reveal allows the pie-shaped solid wood wedges to move freely with variations in humidity eliminating warping and splitting. A sturdy but agile floating presence is created by the table's base, made from circular sections of tubular stainless steel allowing the legs to be bent to the tightest possible radius for elegance and sophistication.

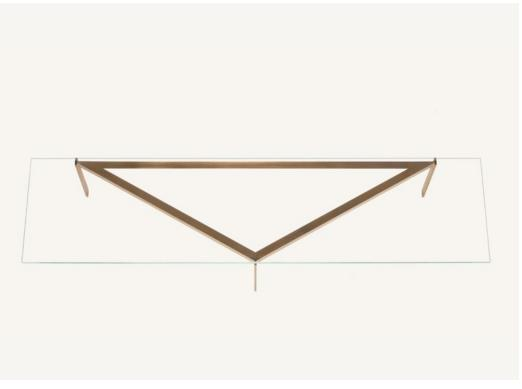
CB-3717 Circular Side Table

W 15 3/4", 40 cm D 15 3/4", 40 cm H 15 3/4", 40 cm T 3/4", 2 cm Wood: Solid Ash Solid White Oak Solid Walnut Finish:
Ebonized black lacquer
on Ash or bleached, white
pigment, matte acrylic on
Ash. Raw effect lacquer on
White Oak. Hand rubbed
natural oil on Walnut,
or hand rubbed black oil
on Walnut.

Top: Solid wood. Base:

Tubular stainless steel, or tubular stainless steel with black powder coat finish, or satin nickel, satin brass, bronze, gunmetal, copper or custom metal nanoceramic coated tubular stainless steel.





BassamFellows introduced the Plank Table Collection as a response to a design challenge: how to make an incredibly lightweight table that would appear to almost defy gravity? Like some of the best modern architecture, the Plank Table challenges typical notions of structure, often inviting puzzled looks from those who wonder how it is able to hover so effortlessly. The table's innovative design formula uses a triangular structure that is independent of the rectangular geometry of the top, the Plank Table's legs are thus minimized and the structural span is maximized. The result is a three-legged table with triangular cantilevers at each end, creating the illusion of a floating surface. Larger tables link two triangular structures back-to-back to form a zigzag pattern with four legs, achieving spans of up to 9 feet – the lightest possible visual to contrast the mass of the beautifully crafted solid wood plank top (some tables available with glass tops).

CB-333 Plank Side Table

W 23 5/8", 60 cm D 17 3/4", 45 cm H 13 3/4", 35 cm T 3/4", 2 cm

CB-332-140 Plank Coffee Table Short

W 55 1/8", 140 cm D 17 3/4", 45 cm H 13 3/4", 35 cm T 3/4", 2 cm

CB-332-180 Plank Coffee Table

W 70 7/8", 180 cm D 17 3/4", 45 cm H 13 3/4", 35 cm T 3/4", 2 cm Wood: Solid Ash Solid White Oak Solid Walnut

Ebonized black lacquer on Ash or bleached, white pigment, matte acrylic on Ash Paw effect lacquer on

Finish:

pigment, matte acrylic on Ash. Raw effect lacquer on White Oak. Hand rubbed penetrating polyurethane on Walnut, or hand rubbed black oil on Walnut. Top: Solid wood.

Base: Oxidized brass or stainless steel cold rolled true bar three-leg triangular frame.

Plank Coffee Tables Occasional Tables

2004





BassamFellows introduced the Plank Table Collection as a response to a design challenge: how to make an incredibly lightweight table that would appear to almost defy gravity? Like some of the best modern architecture, the Plank Table challenges typical notions of structure, often inviting puzzled looks from those who wonder how it is able to hover so effortlessly. The table's innovative design formula uses a triangular structure that is independent of the rectangular geometry of the top, the Plank Table's legs are thus minimized and the structural span is maximized. The result is a three-legged table with triangular cantilevers at each end, creating the illusion of a floating surface. Larger tables link two triangular structures back-to-back to form a zigzag pattern with four legs, achieving spans of up to 9 feet – the lightest possible visual to contrast the mass of the beautifully crafted solid wood plank top (some tables available with glass tops).

CB-330-75SQ Plank Coffee Table Square

W 29 1/2", 75 cm D 29 1/2", 75 cm H 14", 35.5 cm T 3/4", 2 cm

CB-330-90SQ Plank Coffee Table Square

W 35 1/2", 90 cm D 35 1/2", 90 cm H 14", 35.5 cm T 3/4", 2 cm

CB-330-120SQ Plank Coffee Table Square

W 47 1/4", 120 cm D 47 1/4", 120 cm H 14", 35.5 cm T 3/4", 2 cm Top: Low iron glass.

Base: Oxidized brass or stainless steel cold rolled true bar three-leg triangular frame.



BassamFellows introduced the Plank Table Collection as a response to a design challenge: how to make an incredibly lightweight table that would appear to almost defy gravity? Like some of the best modern architecture, the Plank Table challenges typical notions of structure, often inviting puzzled looks from those who wonder how it is able to hover so effortlessly. The table's innovative design formula uses a triangular structure that is independent of the rectangular geometry of the top, the Plank Table's legs are thus minimized and the structural span is maximized. The result is a three-legged table with triangular cantilevers at each end, creating the illusion of a floating surface. Larger tables link two triangular structures back-to-back to form a zigzag pattern with four legs, achieving spans of up to 9 feet – the lightest possible visual to contrast the mass of the beautifully crafted solid wood plank top (some tables available with glass tops).

CB-337-140 Plank Console Table Short

W 55 1/8", 140 cm D 17 3/4", 45 cm H 27 5/8", 70 cm T 3/4", 2 cm

CB-337-180 Plank Console Table

W 70 7/8", 180 cm D 17 3/4", 45 cm H 27 5/8", 70 cm T 3/4", 2 cm

CB-338-210 Plank Console Table

W 82 5/8", 210 cm D 17 3/4", 45 cm H 27 5/8", 70 cm T 3/4", 2 cm

CB-339-240 Plank Console Table

W 94 1/2", 240 cm D 17 3/4", 45 cm H 27 5/8", 70 cm T 3/4", 2 cm

CB-339-274 Plank Console Table

W 107 7/8", 274 cm D 17 3/4", 45 cm H 27 5/8", 70 cm T 3/4", 2 cm Wood: Solid Ash Solid White Oak Solid Walnut

Finish:
Ebonized black lacquer
on Ash or bleached, white
pigment, matte acrylic on
Ash. Raw effect lacquer on
White Oak. Hand rubbed
penetrating polyurethane
on Walnut, or hand rubbed
black oil on Walnut.

Top: Solid wood.

Base: Oxidized brass or stainless steel cold rolled true bar three-leg triangular frame.





The BassamFellows Spoke Table was originally commissioned by a large Australian architecture firm who were looking for the perfect wooden table that would complement other pieces from the BassamFellows collection. Evocative of simple geometric line drawings, the table features a large wooden ring supported by three spokes, which connect seamlessly to the outer edges. The perfect timber circle - the work of the company's master craftsmen - emphasizes the wood's grain, producing a compelling concentric effect best admired through a glass top. The table's elliptical legs achieve a slim, tapered silhouette which balances the top's sense of bold geometry. With no hard edges, the legs can appear wide or thin, depending on the angle in which you consider them. The result is a piece that balances heft and levity, an elegant and versatile table that marries architectural precision with timeless craftsmanship

CB-321 Spoke Side Table

W 19 5/8", 50 cm D 19 5/8", 50 cm H 17 3/4", 45 cm

CB-322 Spoke Coffee Table

W 35 1/2", 90 cm D 35 1/2", 90 cm H 15 3/4", 40 cm Wood: Solid Ash Solid White Oak Solid Walnut

Finish:

Ebonized black lacquer on Ash or bleached, white pigment, matte acrylic on Ash. Raw effect lacquer on White Oak. Hand rubbed natural oil on Walnut, or hand rubbed black oil on Walnut.

Sliced solid wood, custom laminated, bent and carved. Low iron glass inset top.



The Stripe Table Collection borrows structural principles from architecture to modernize and streamline the classic farm table. Inspired in part by the aesthetics of a common workman's bench, the table's base utilizes a truss structure to provide stability and strength without unnecessary bulk. Each item in the Stripe Table Collection evinces the Bassam-Fellows 'minimal artisanal' ethos, displaying a contemporary, minimalistic profile whilst celebrating the integrity of natural materials. Each is made from alternating planks of solid Teak, Ash, and Walnut to create a "stripe" effect, adding a bold graphic punch to the simple, architectural base. (The plank top is also available in a single wood type, if desired).

CB-343 Stripe Coffee Table

W 63", 160 cm D 26", 66 cm H 12", 30.3 cm T 3/4", 2 cm Wood:

Combination Solid Teak/ Walnut/Ash or Solid Teak, Solid Walnut, Solid Ash.

Finish:

Hand rubbed penetrating polyurethane on Combination Teak/Walnut/Ash or on single wood type Teak, Walnut, or Ash. Ebonized black lacquer on Ash or bleached, white pigment, matte acrylic on Ash.

Top: Solid wood.

Base: Solid Wood.

Hand rubbed penetrating polyurethane on Ash, Ebonized black lacquer on Ash or bleached, white pigment, matte acrylic on Ash.









The idea of modularity is at the heart of the innovative BassamFellows Tray Rack Side Table, conceived in the spirit of luxurious contemporary living. The table provides a supremely simple and functional end table. Like other pieces in the collection, the Tray Rack utilizes the Stacking Tray as a basic building block. The Tray Rack is honestly constructed using alternating sections of solid wood that are layered and stacked to support the carved Stacking Trays. Solid brass 'runners' allow the trays to slide out for easy access. The effect is a piece that looks immaculately tailored. This is the kind of piece that is always useful and never out of place. The modular Tray Rack system is highly adaptable to different living or commercial environments. The Tray Rack table is suitable for any use where an end table is required. From bedside to the executive office, the removable trays are perfect for serving or entertaining.

CB-33 Tray Rack Side Table (with two removable trays)

W 24 5/8", 62.5 cm D 17", 43 cm H 17 1/8", 43.5 cm Wood: Solid Ash Solid White Oak Solid Walnut

Finish:
Ebonized black lacquer
on Ash or bleached, white
pigment, matte acrylic on
Ash. Raw effect lacquer on
White Oak. Hand rubbed
natural oil on Walnut, or
hand rubbed black oil on
Walnut.

Carved, solid wood. Solid brass tray supports.







The BassamFellows Trigon Pedestal Side Table utilizes a triangular shape to provide a directional edge for lounge seating while allowing better clustering. Softened edges create a "guitar pick" shape that is more abstract and sculptural allowing for different layouts without looking messy. The table was the result of numerous experiments to get the optimum balance right between the top, super thin pedestal and thick steel base plate.

CB-353 Trigon Pedestal Side Table

W 14 5/8", 37.3 cm D 14 3/8", 36.4 cm H 22 1/8", 56.3 cm Metal: Steel plate top and base with tubular steel pedestal.

Finish:
Satin nickel, satin brass,
bronze, gunmetal, copper or
custom metal nanoceramic
coated steel.









The BassamFellows Trigon Occasional Tables utilize a triangular shape to provide a directional edge for lounge seating while allowing better clustering. Softened edges create a "guitar pick" shape that is more abstract and sculptural allowing for different layouts without looking messy.

CB-354 Trigon Side Table

W 20 3/8", 51.9 cm D 19 7/8", 50.5 cm H 19", 48.2 cm

CB-355 Trigon Side Table

W 22 1/2", 57.7 cm D 22 1/4", 56.5 cm H 16", 40.6 cm

CB-356 Quad Coffee Table

W 36 3/4", 93.3 cm D 23 7/8", 60.6 cm H 16", 40.6 cm Wood: Solid White Oak Solid Walnut

Finish:

Ebonized black lacquer on White Oak. Raw effect lacquer on White Oak. Hand rubbed natural oil on Walnut, or hand rubbed black oil on Walnut.

Collection

TABLES

Bicorn Cafe Table	80
Circular Dining Table	81
Geometric Dining Table	82
Kant Table 6 Seater	83
Kant Table 6–8 Seater	83
Kant Table 8 Seater	83
Kant Table 10 Seater	83
Kant Table 12 Seater	83
Kant Counter Table	83
_eather Desk	84
eather Desk Petit	84
eather Games Table	84
∟eather Table Square	84
Plank Table	85
Plank Dining Table	85
Plank Dining Table Medium	85
Plank Dining Table Long	85
Spoke Dining Table	86
Stripe 6 Table	87
Stripe 8 Table	87

BassamFellows 79

Bicorn Cafe Table Tables

2018



The Bicorn Chair and Café Table were the result of an exciting and challenging collaboration with Isay Weinfeld, who invited us to create designs for a landmark dining space in New York City. The chairs had rigorous criteria they needed to be suitable for outdoor use, they needed to be stackable, and they also needed to be in one of our distinctive, beautiful materials. The chair is light with fully integrated elements. The arms are wholly cantilevered and appear to float unsupported, while the metal frame forms a back loop that can be used as a handle to assist with moving. The backrest and seat are both solid carved wood. The matching table uses the same materials as the chairs, with four continuous bent tubes that create the feet for the design, converging into a quad column. Available in Iroko for outdoor use.

CB-595 Bicorn Cafe Table

W 32", 81.3 cm D 32", 81.3 cm H 28 3/8", 72 cm T 1 1/4", 3 cm

Wood: Solid Ash Solid White Oak Solid Iroko Solid Walnut

Finish: Ebonized black lacquer on Ash or bleached, white pigment, matte acrylic on

Ash. Raw effect lacquer on White Oak. Hand rubbed outdoor oil on Iroko. Hand rubbed natural oil on Walnut, nanoceramic coated or hand rubbed black oil on Walnut.

Solid wood.

Base:

Tubular stainless steel, or tubular stainless steel with smoke powder coat finish, or satin nickel, satin brass, bronze, gunmetal, copper or custom metal tubular stainless steel.



The Circular Table Collection marries pure geometry with high craft. From above, the piece emanates a strong geometric identity given that the circle is divided equally into wedge shapes with the grain of the wood radiating from the center. The tabletop is cut into three equal segments separated by a reveal and held together on the underside with a solid brass or stainless-steel ring. The reveal allows the pie-shaped solid wood wedges to move freely with variations in humidity eliminating warping and splitting. (Custom versions of the table include four legs with four equal tabletop segments, allowing seating for four, eight or larger, depending on the size of the table). A sturdy but agile floating presence is created by the table's base, made from circular sections of solid naval brass or stainless steel- not hollow tubing allowing the legs to be bent to the tightest possible radius for elegance and sophistication.

CB-35 Circular Dining Table

W 53 1/8", 135 cm D 53 1/8", 135 cm H 28 3/8", 72 cm T 1 1/4", 3 cm Wood: Solid Ash Solid White Oak Solid Walnut Finish:
Ebonized black lacquer
on Ash or bleached, white
pigment, matte acrylic on
Ash. Raw effect lacquer on
White Oak. Hand rubbed
penetrating polyurethane
on Walnut, or hand rubbed
black oil on Walnut.

Top: Solid wood.

Base:

Solid naval brass, naturally oxidized or solid stainless steel three-leg base.





The Geometric Colection from BassamFellows celebrates the sublimity of pure geometry championed by the Wiener Werkstätte and the Bauhaus. The Geometric Dining Table is BassamFellows' first pedestal table. It features a nanoceramic coated tubular steel base formed from a collection of radiating postal elements mechanically fixed and cinched together with wrapped leather. The leather wrapping conceals all mechanical joints forming a signature element that runs through the Geometric Collection. The top is veneered wood with a carved, solid wood edge. The veneer radiates from the center highlighting the design's overall geometry and the importance of linearity and architectural draftsmanship inherent in BassamFellows' work.

CB-464 Geometric Dining Table

W 61", 155 cm D 61", 155 cm H 28 3/8", 72 cm T 1", 2.5 cm Wood:
Ash Veneer with
Solid Ash Edge
White Oak Veneer with
Solid White Oak Edge
Walnut Veneer with
Solid Walnut Edge

Finish:
Ebonized black lacquer
on Ash or bleached, white
pigment, matte acrylic on
Ash. Raw effect lacquer on
White Oak. Hand rubbed
natural oil on Walnut,
or hand rubbed black oil
on Walnut.

Top: Wood veneer with solid wood edge. Base:

Tubular steel with smoke powder coat finish, or satin nickel, satin brass, bronze, gunmetal, copper or custom metal nanoceramic coated tubular steel.





The BassamFellows Kant Table was originally designed as a private commission for a home in New Canaan, CT. The client desired a substantial, modern looking table that would hold its own within an oversized dining room. The Kant Table is a natural companion for the Mantis Side Chairs as it offers a similar study in contrasts: strong and elegant, sharp and curved, solid and light. Due to the table's ambitious dimensions, the challenge was to create an elegant, visually light base that would provide structural support for a solid wood top. Borrowing from architectural principles, the resulting tabletop is supported by twin beams and angled legs bound by a V-shaped truss support. Marrying the elegant with the formidable, the Kant Table offers great versatility. Counter height versions of the Kant Table are also available.

CB-392 Kant Table 6 Seater

W 72", 183 cm D 36", 91.5 cm H 28 3/8", 72 cm T 1 1/4", 3 cm

CB-393 Kant Table 6-8 Seater

W 84", 213.5 cm D 36", 91.5 cm H 28 3/8", 72 cm T 1 1/4", 3 cm

CB-394 Kant Table 8 Seater

W 96", 244 cm D 40", 101.5 cm H 28 3/8", 72 cm T 1 1/4", 3 cm

CB-395 Kant Table 10 Seater

W 110 1/4", 280 cm D 40", 101.5 cm H 28 3/8", 72 cm T 1 1/4", 3 cm

CB-396 Kant Table 12 Seater

W 144", 365.8 cm D 42", 106.7 cm H 28 3/8", 72 cm T 1 1/4", 3 cm

CB-393-90H Kant Counter Table

W 84", 213.5 cm D 36", 91.5 cm H 35 1/2", 90 cm T 1 1/4", 3 cm Wood: Solid Ash Solid White Oak Solid Walnut

Finish:
Ebonized black lacquer
on Ash or bleached, white
pigment, matte acrylic on
Ash. Raw effect lacquer on
White Oak. Hand rubbed
penetrating polyurethane
on Walnut, or hand rubbed
black oil on Walnut.

Solid wood plank top with carved, solid wood base.

Also available in counter height.





The writing desk is a classic furniture staple that marries beauty with functionality. Through proportion and engineering, BassamFellows has reimagined this time-honored piece, producing a sensuous status symbol for the ultimate sophisticate. Created in tandem with the BassamFellows Daybed, the Leather Desk is the ultimate expression of functional luxury. Structurally, the desk has a striking, slim silhouette, with each leg and corner joint dowelled eight times to provide strength despite the thin proportion. This creates a sense of levity, when contrasted against the desk's solid wood construction. Legs, side members, and structural spans are reduced to their essence and carefully considered in relationship to each other. The absolute purity of form masks the true genius of the desk's function. Three slim drawers, nearly imperceptible to the eye, are cut away from the structure allowing the user to keep the desktop clear when not in use.

CB-311 Leather Desk

W 71 5/8", 182 cm D 33 1/2", 85 cm H 28 3/8", 72 cm

CB-311P Leather Desk Petit

W 47 1/4", 120 cm D 29 1/2", 75 cm H 28 3/8", 72 cm

CB-311-90 Leather Games Table

W 35 3/8", 90 cm D 35 3/8", 90 cm H 28 3/8", 72 cm

CB-312-90 Leather Table Square

W 35 3/8", 90 cm D 35 3/8", 90 cm H 27", 68.5 cm

CB-312-120 Leather Table Square

W 47 1/4", 120 cm D 47 1/4", 120 cm H 27", 68.5 cm Wood: Solid Ash Solid White Oak Solid Walnut

Finish:

on Walnut

Ebonized black lacquer on Ash or bleached, white pigment, matte acrylic on Ash. Raw effect lacquer on White Oak. Hand rubbed natural oil on Walnut, or hand rubbed black oil Carved, solid wood. Leather inset top and drawer linings.





BassamFellows introduced the Plank Table Collection as a response to a design challenge: how to make an incredibly lightweight table that would appear to almost defy gravity? Like some of the best modern architecture, the Plank Table challenges typical notions of structure, often inviting puzzled looks from those who wonder how it is able to hover so effortlessly. The table's innovative design formula uses a triangular structure that is independent of the rectangular geometry of the top, the Plank Table's legs are thus minimized and the structural span is maximized. The result is a three-legged table with triangular cantilevers at each end, creating the illusion of a floating surface. Larger tables link two triangular structures back-to-back to form a zigzag pattern with four legs, achieving spans of up to 9 feet – the lightest possible visual to contrast the mass of the beautifully crafted solid wood plank top (some tables available with glass tops).

CB-331 Plank Table

W 70 7/8", 180 cm D 35 3/8", 90 cm H 28 3/8", 72 cm T 1 1/4", 3 cm

CB-334-210 Plank Dining Table Short

W 82 5/8", 210 cm D 35 3/8", 90 cm H 28 3/8", 72 cm T 1 1/4", 3 cm

CB-335-240 Plank Dining Table Medium

W 94 1/2", 240 cm D 42 1/2", 108 cm H 28 3/8", 72 cm T 1 1/4", 3 cm

CB-335-274 Plank Dining Table Long

W 107 7/8", 274 cm D 42 1/2", 108 cm H 28 3/8", 72 cm T 1 1/4", 3 cm Wood: Solid Ash Solid White Oak Solid Walnut

Finish:
Ebonized black lacquer
on Ash or bleached, white
pigment, matte acrylic on
Ash. Raw effect lacquer on
White Oak. Hand rubbed
penetrating polyurethane
on Walnut, or hand rubbed
black oil on Walnut

Top: Solid wood.

Base: Oxidized brass or stainless steel cold rolled true bar three-leg triangular frame.





The BassamFellows Spoke Table was originally commissioned by a large Australian architecture firm who were looking for the perfect wooden table that would complement other pieces from the BassamFellows collection. Evocative of simple geometric line drawings, the table features a large wooden ring supported by three or four spokes (depending on size), which connect seamlessly to the outer edges. The perfect timber circle - the work of the company's master craftsmen - emphasizes the wood's grain, producing a compelling concentric effect best admired through a glass top. The table's elliptical legs achieve a slim, tapered silhouette which balances the top's sense of bold geometry. With no hard edges, the legs can appear wide or thin, depending on the angle in which you consider them. The result is a piece that balances heft and levity, an elegant and versatile table that marries architectural precision with timeless craftsmanship.

CB-323 Spoke Dining Table

W 35 1/2", 90 cm D 35 1/2", 90 cm H 28 3/8", 72 cm

CB-324 Spoke Dining Table

W 47 1/4", 120 cm D 47 1/4", 120 cm H 28 3/8", 72 cm

CB-325 Spoke Dining Table

W 55 1/8", 140 cm D 55 1/8", 140 cm H 28 3/8", 72 cm Wood: Solid Ash Solid White Oak Solid Walnut

Finish:

Ebonized black lacquer on Ash or bleached, white pigment, matte acrylic on Ash. Raw effect lacquer on White Oak. Hand rubbed

White Oak. Hand rubbed natural oil on Walnut, or hand rubbed black oil on Walnut. Sliced solid wood, custom laminated, bent and carved. Low iron glass inset top.

Stripe Tables

2008



The Stripe Table Collection borrows structural principles from architecture to modernize and streamline the classic farm table. Inspired in part by the aesthetics of a common workman's bench, the table's base utilizes a truss structure to provide stability and strength without unnecessary bulk. Each item in the Stripe Table Collection evinces the Bassam-Fellows 'minimal artisanal' ethos, displaying a contemporary, minimalistic profile whilst celebrating the integrity of natural materials. Each is made from alternating planks of solid Teak, Ash, and Walnut to create a "stripe" effect, adding a bold graphic punch to the simple, architectural base. (The plank top is also available in a single wood type, if desired).

CB-342 Stripe 6 Table

W 82 3/4", 210 cm D 38 1/8", 96.8 cm H 28 3/8", 72 cm T 1 1/4", 3 cm

CB-341 Stripe 8 Table

W 107 7/8", 274 cm D 43 1/4", 110 cm H 28 3/8", 72 cm T 1 1/4", 3 cm Wood:

Combination Solid Teak/ Walnut/Ash or Solid Teak, Solid Walnut, Solid Ash.

Finish:

Hand rubbed penetrating polyurethane on Combination Teak/Walnut/Ash or on single wood type Teak, Walnut, or Ash. Ebonized black lacquer on Ash or bleached, white pigment, matte acrylic on Ash.

Top: Solid wood.

Tables

Base: Solid Wood.

Hand rubbed penetrating polyurethane on Ash, Ebonized black lacquer on Ash or bleached, white pigment, matte acrylic on Ash.

STORAGE AND

Sharp Box Long	89
Sharp Box Short	89
Sharp Box Tall	89
Soft Box Long	90
Soft Box Short	90
Soft Tray	90
Stacking Tray	91
Wall Drawer Single	92
Wall Drawer Single Drop Front	92
Wall Drawer Double	92
Wall Drawer Double Drop Front	92
Wall Drawer Single Slim	92
Wall Drawer Double Slim	92

ACCESSORIES



Sharp Boxes Storage and Accessories

2008





BassamFellows believes that every component of contemporary living should be beautiful, even the items some may consider quotidian. This notion - elevating an everyday storage receptacle into a piece of functional art - inspired the BassamFellows accessories collection. The Sharp Collection is defined by its strong, sculptural forms. Taking their inspiration from an axonometric view of a simple box, the pieces are carved and sliced from a solid wood block, offering a design juxtaposition between their precise architectural shapes and the warm character of the wood. At home in almost any room, the supremely functional Sharp Series consists of a long box, a short box, and a tall box, all with lids; Think of them as modular, functional art to enliven the desktop, living room or bath.

CB-101 Sharp Box Long

Exterior W 11 1/4", 28.6 cm D 6", 15.2 cm H 2 1/8", 5.4 cm

Interior W 9", 22.9 cm D 4", 10.1 cm H 1 3/8", 3.5 cm

CB-102 Sharp Box Short

Exterior W 6 1/4", 15.9 cm D 6", 15.2 cm H 2 1/8", 5.4 cm

Interior W 4", 10.1 cm D 4", 10.1 cm H 1 3/8", 3.5 cm

CB-103 Sharp Box Tall

Exterior W 7 1/8", 18.1 cm D 6 1/2", 16.5 cm H 3 5/8", 9.2 cm

Interior W 3 1/2", 8.9 cm D 4 3/4", 12.1 cm H 2 7/8", 7.3 cm Wood: Solid Walnut

Finish:

Hand rubbed penetrating polyurethane on Walnut.

Carved, solid wood. Packaged in gift box.

Soft Boxes Storage and Accessories

2008





BassamFellows believes that every component of contemporary living should be beautiful, even the items some may consider quotidian. This notion - elevating an everyday storage receptacle into a piece of functional art - inspired the BassamFellows accessories collection. By contrast to the Sharp Collection, the Soft Collection features gently turned edges, celebrating the tactile and warm nature of each piece, which is carved from a solid wood block. Items of sculpture in their own right, the series can be used individually or as part of the modular system. Consisting of a long box, a short box, each with lids, and an organizing tray, these elemental, strikingly simple storage containers add an accent of luxury to any interior.

CB-104 Soft Box Long

Exterior W 10 5/8", 27 cm D 5 1/2", 14 cm H 2 1/8", 5.4 cm

M 9 1/8", 23.1 cm D 4 3/4", 12 cm H 1 1/4", 3 cm

CB-105 Soft Box Short

Exterior W 5 5/16", 13.7 cm D 5 1/2", 14 cm H 2 1/8", 5.4 cm

Interior W 3 7/8", 9.9 cm D 4 3/4", 12 cm H 1 1/4", 3 cm

CB-106 Soft Tray

Exterior W 18 1/2", 47 cm D 6 3/8", 16.2 cm H 5/8", 1.2 cm Wood: Solid Walnut

Finish:

Hand rubbed penetrating polyurethane on Walnut.

Carved, solid wood. Packaged in gift box.









When married with the warmth and intrinsic luxury of carved wood, a simple functional item like a tray can be elevated to an alluring must-have. The BassamFellows Stacking Tray makes for a durable, tactile and versatile addition to any interior environment. Exuding contemporary chic as well as the essence of hand-finishing, the tray is carved from solid wood, with gently curved edges for a warm, personal touch. Individually, it functions as an impressive serving or display piece. When displayed in multiples, the trays may be stacked together to form graceful side tables or sculptural columns of any height, or combined with the Museum Bench. A singular item of immense variety.

CB-12 Stacking Tray

W 22", 56 cm D 16 1/2", 42 cm H 2 1/2", 6.5 cm Wood: Solid Ash Solid White Oak Solid Walnut

Finish:
Ebonized black lacquer
on Ash or bleached, white
pigment, matte acrylic on
Ash. Raw effect lacquer on
White Oak. Hand rubbed
natural oil on Walnut,
or hand rubbed black oil
on Walnut.


Carved, solid wood.



Wall Drawers Storage and Accessories

2008





Drawing inspiration from minimalist artist Donald Judd, who repeatedly explored the pure geometry of multiplying boxes in his work, the design of the Wall Drawer attempts to transform a simple wooden box into something sublime. Like the artist's work, each wall drawer emanates a rigorous, sculptural power. Drawer fronts are constructed entirely of solid wood planks while the drawer box is fully finished on all sides in wood veneer, lending a sense of pure symmetry. Minimal details such as a carved, integral drawer pull and soft-close interior hardware add luxury while maximizing functionality. The Wall Drawer Collection is incredibly flexible. They can be added to a bedroom or living room to deconstruct the traditional bureau. They also double as lightweight floating bedside tables. In the dining room, media room, or conference room, the drawers can be hung horizontally to create long lengths of storage - a lighter alternative to a traditional credenza.

CB-32 Wall Drawer Single/ CB-32D Wall Drawer Single Drop Front

W 22", 56 cm D 19", 48.2 cm H 8 1/4", 21 cm

CB-32L Wall Drawer Double/ CB-32DI Wall Drawer **Double Drop Front**

W 44 1/8", 112 cm D 19", 48.2 cm H 8 1/4", 21 cm

CB-32S Wall Drawer Single Slim

W 22", 56 cm D 19", 48.2 cm H 4 1/2", 11.4 cm

CB-32SL Wall Drawer Double Slim

W 44 1/8", 112 cm D 19", 48.2 cm H 4 1/2", 11.4 cm

Wood: Ash White Oak Walnut

Finish: Ebonized black lacquer on Ash bleached, white pigment, matte acrylic on Ash, Mesa Red aniline dye on Ash, Horizon Blue aniline dye on Ash, Sun Yellow aniline dye on Ash, Sage Green aniline dye on Ash, or Made in Italy custom color aniline dye on Ash. Raw effect lacquer on White Oak.

Hand rubbed natural oil on Walnut, or hand rubbed black oil on Walnut.

Solid wood drawer fronts with veneered wood box.